




Report for the Quarter Ended September 30, 2021

Delivering Enduring Value











Contents

ICI Pakistan Limited

Company Information	2
Review of the Directors (English / الردو)	3
Condensed Interim Unconsolidated Statement of Financial Position	18
Condensed Interim Unconsolidated Statement of Profit or Loss	19
Condensed Interim Unconsolidated Statement of Other Comprehensive Income	20
Condensed Interim Unconsolidated Statement of Changes in Equity	21
Condensed Interim Unconsolidated Statement of Cash Flows	22
Notes to the Condensed Interim Unconsolidated Financial Statements	23

Condensed Interim Consolidated Financial Information

Review of the Directors for ICI Pakistan Group (English / الروو)	31
Condensed Interim Consolidated Statement of Financial Position	33
Condensed Interim Consolidated Statement of Profit or Loss	34
Condensed Interim Consolidated Statement of Other Comprehensive Income	35
Condensed Interim Consolidated Statement of Changes in Equity	36
Condensed Interim Consolidated Statement of Cash Flows	37
Notes to the Condensed Interim Consolidated Financial Statements	38

Company's Information

Board of Directors

Muhammad Sohail Tabba Muhammad Ali Tabba Jawed Yunus Tabba Amina A. Aziz Bawany Chairman (Non-Executive)
Vice Chairman (Non-Executive)
Non-Executive
Non-Executive

Asif Jooma C Khawaja Iqbal Hassan Muhammad Abid Ganatra Syed M. Shabbar Zaidi

Chief Executive Independent Executive Independent

Audit Committee

Syed M. Shabbar Zaidi Khawaja Iqbal Hassan Muhammad Ali Tabba Jawed Yunus Tabba Chairman Member Member Member **HR & Remuneration Committee**

Khawaja Iqbal Hassan
Muhammad Sohail Tabba
Muhammad Ali Tabba
Member
Jawed Yunus Tabba
Asif Jooma

Chairman
Member
Member
Member

Chief Financial Officer

Atif Aboobukar

Company Secretary

Laila Bhatia Bawany

Head of Internal Audit

Khalid Munif Khan

Executive Management Team

Asif Jooma

Chief Executive
Atif Aboobukar*

Chief Financial Officer

Nauman Shahid Afzal

Vice President, Polyester

Arshaduddin Ahmed

Vice President, Chemicals & Agri Sciences

Laila Bhatia Bawany

General Counsel, Company Secretary and Head of Corporate Communications & Public Affairs

Muhammad Abid Ganatra

Vice President, Soda Ash

Egan Ali Khan

General Manager, Strategy, Business Development & Innovation

Aamer Mahmud Malik

Vice President, Pharmaceuticals

Fariha Salahuddin

General Manager, Human Resources & Administration

*Alphabetised by last name

Bankers

Allied Bank Limited
Allied Bank Limited – Islamic Banking Group
Askari Bank Limited

Askari Ikhlas - Islamic Banking

Bank Al Habib Limited

Bank Al Habib - Islamic Banking

Bank Alfalah Limited

Bank Alfalah Limited - Islamic Banking Group

Bank of Khyber Bank of Punjab

Citibank N.A. Faysal Bank

Faysal Bank - Islamic Banking

Habib Bank Limited

Habib Bank Limited – Islamic Banking

Habib Metropolitan Bank Limited

Habib Metropolitan Bank - Sirat Islamic

Industrial and Commercial Bank of China Limited

MCB Bank Limited

MCB – Islamic Bank Limited

Meezan Bank Limited

National Bank of Pakistan

Samba Bank Limited

Standard Chartered Bank (Pakistan) Limited

Standard Chartered Bank (Pakistan) Limited – Saadiq

United Bank Limited

UBL Ameen

Registered Office

ICI House, 5 West Wharf, Karachi-74000 Tel: 111-100-200, (021) 32313717-22 Fax: 32311739

Website: www.ici.com.pk

Shares Registrar

FAMCO Associates (Private) Limited 8-F, Next to Hotel Faran, Nursery, Block-6, P.E.C.H.S. Shahrah-e-Faisal, Karachi. Tel: (021) 34380101-5

Fax: (021) 34380106

Auditors

Internal Auditors

KPMG Taseer Hadi & Co., Chartered Accountants

External Auditors

EY Ford Rhodes
Chartered Accountants

Legal Advisor

Imran Mushtaq & Company 78-B, Mozang Road (opp. British Council), Lahore

Tel: (042) 36298184-5 Fax: (042) 36298186

Review of the Directors

for the Quarter Ended September 30, 2021

The Directors are pleased to present their review, together with the unaudited financial statements of the Company, for the quarter ended September 30, 2021.

Net Turnover for the quarter at PKR 18,187 million is 31% higher compared to the same period last year (SPLY). All businesses delivered robust performances, with the Polyester and Soda Ash businesses delivering higher revenues by 34% each versus the SPLY. Revenues of the Pharmaceuticals, Animal Health and Chemicals & Agri Sciences businesses were higher by 32%, 22% and 17% respectively.

The Operating Profit for the quarter at PKR 2,480 million is 56% higher than the SPLY. Improved performances were seen across all businesses with the Polyester, Pharmaceuticals and Animal Health businesses being the major contributors.

The performance by the Polyester business is attributable, amongst other factors, to the strong demand by the textile sector and favourable regional dynamics. Performance in the Pharmaceuticals business was driven through better sales mix, enhanced capacity utilisation and manufacturing efficiencies, while the Animal Health business saw improved margins and volumes attributable to growth in the Farmer's Choice portfolio in both the livestock and poultry segments. The Chemical & Agri Sciences business achieved better results as a consequence of a sharp recovery of consumer demand.

Volatility in commodity prices, in particular, coal prices resulted in higher energy costs for the businesses leading to a strong cost push. This combined with a surge in sea freights and tight availability of vessels, higher inflation and devaluation of the local currency remained the key challenges during the quarter.

Post-approval by the shareholders of the Company at the Extraordinary General Meeting held on June 30, 2021, the Company completed the acquisition of a further 11% shareholding in NutriCo Pakistan (Private) Limited, taking its total shareholding to 51% post-acquisition. Formalities for the merger of NutriCo Pakistan (Private) Limited with and into NutriCo Morinaga (Private) Limited are currently underway, the merger is aimed at improving synergies and consolidating the nutrition business.

As a result of operational excellence across all the businesses, Profit after Tax (PAT) for the quarter at PKR 1,547 million is 66% higher than the SPLY. The Operating Profit was further complemented by a 38% reduction in finance cost, compared to the SPLY. The finance cost was lower due to improved cash generation resulting in significantly reduced debt levels. However, this was partially offset by the higher exchange loss due to a 4% devaluation in PKR to USD during the quarter.

Earnings per Share (EPS) for the quarter at PKR 16.75, is 66% higher than the SPLY.

		Quarter Ended 30 Sep'21	Quarter Ended 30 Sep'20
Net Turnover	(PKR million)	18,187	13,922
Profit before Taxation	(PKR million)	2,166	1,311
Profit after Taxation	(PKR million)	1,547	934
Earnings per Share	(PKR)	16.75	10.11



Polyester Staple Fibre Business (PSF)



During the period under review, vaccination programmes were accelerated globally, which helped curb the effects of the COVID-19 pandemic. Owing to better control, the major economies were able to run commercial activities relatively smoothly, causing a stronger rebound in demand. On the other hand, a surge in sea freights and the tight availability of vessels continued to create supply chain disruptions globally.

Net Turnover of the Polyester business at PKR 7,368 million is 34% higher than the SPLY, the increase being attributable to higher import offers, backed by an increase in feedstock prices and sea freights along with strong demand by the textile industry.

On an overall basis, with Operating Profit at PKR 679 million, the Polyester business delivered a growth of 76% as compared to the SPLY as a consequence of healthy unit margins on the back of favourable regional dynamics. Moreover, improved efficiencies and tighter cost control by the business helped in achieving higher profitability.

In the first quarter of FY' 2021-22, crude oil average price increased by 68% as compared to the SPLY. In line with crude oil values, Paraxylene (PX) average price also increased by 69% as compared to the SPLY. Tracking the feedstock prices, Pure Terephthalic Acid (PTA) and Mono Ethylene Glycol (MEG) average prices increased by 60% and 51% respectively, as compared to the SPLY.

Fuel prices followed an upward trajectory whereby a hike of 25% and 47% was observed in coal and furnace oil prices, respectively. However, gas supply to the textile sector remains unchanged at USD 6.5 per MMBtu. Consequently, energy cost was higher by 27% against the SPLY.

On the cotton front, both, in domestic and international markets, supply shortage lent support to the prices. The international and domestic cotton average prices increased by 46% and 57% respectively, as compared to the SPLY.

For the regional PSF market, North East Asia FOB – PSF average price increased by 41% as compared to the SPLY. Amid a surge in sea freights, firm feedstock prices and rupee devaluation, the domestic PSF average price increased by 42%, as compared to the SPLY.

Going forward, the crude oil markets are expected to remain firm on account of demand recovery. In a recent meet, OPEC+ announced that it would continue with its planned output increase rather than raising it further. Moreover, the implementation of a "dual-control" policy in China and the shortage of coal has negatively impacted the operating rate of the textile industry in the country. In the coming days, this is anticipated to affect the availability of feedstock and fibre in the region, keeping prices on the higher side.

Soda Ash Business



During the quarter under review, the domestic soda ash market posted strong growth on account of improved overall demand and recovering economic performance, compared to the SPLY, which was marred by COVID-19 related lockdowns. Net Turnover for ICI Pakistan's Soda Ash business at PKR 5,163 million, including exports, is 34% above the SPLY.

Sales to all major segments for the period under review were above SPLY except the glass segment. The impetus for growth was mainly provided by the bazaar, silicate, and detergents segments, which have been positively impacted by demand from the textile and laundry detergent segments. Sales to the glass segment remained adversely affected due to the inflow of dumped imports from Turkey.

In addition to dumped imports from Turkey, the business has been facing challenges on account of unprecedented price increases of coal, RLNG and sea freight. Despite these challenges, the Operating Profit of the Soda Ash business at PKR 983 million during the period under review is 24% higher than the SPLY. Higher sales volume and effective plant operations contributed towards achieving a better result which was partially offset by higher raw material and energy prices during the first quarter of FY' 2021-22.

The Soda Ash business has established itself as a reliable regional exporter of soda ash and has become the primary supplier to known brands in the region. The business generated sales of USD 3.8 million through exports with a positive margin, in the first quarter of FY' 2021-22.

An anti-dumping application has been filed by the business with the National Tariff Commission against uncompetitive imports of Turkish soda ash. Significant imports at uneconomic prices are resulting in injury to the domestic manufacturers.

In the domestic market, the demand is expected to remain strong with new glass furnaces coming online. Likewise, strong demand from the textile and laundry segments will help improve sales of the bazaar, silicate, and detergent segments.

On the export front, the business is working on re-organising the supply chain to further reduce freight costs and safeguard its foothold in the export markets.

Pharmaceuticals Business



The domestic Pharmaceutical industry continued to gain momentum through the quarter ended September 30, 2021, growing by almost 20% against the SPLY, which had been severely impacted by COVID-19 related lockdowns. ICI Pakistan's Pharmaceutical business during this period continued to outperform the market and delivered a Net Turnover of PKR 2,094 million, 32% higher than the SPLY. Operating Profit for the period under review was PKR 333 million, a 3-fold increase vs the SPLY, delivered through significantly improved plant capacity utilisation, manufacturing process efficiencies and better sales mix.

A surge in global demand owing to the successful rollout of vaccination programmes have resulted in commodity prices and shipping costs increasing manifold, further causing a significant increase in raw and packing material prices. The cost of imported raw materials has further increased on the back of higher intermediary costs due to a recent power crisis in China, which led to reduced activity in their manufacturing sector and consequently has adversely impacted the global supply chain. Moreover, the situation has been aggravated by the recent devaluation of the local currency and higher inflation rates. These factors will increase the cost of doing business in a price controlled and regulated market, which will negatively impact gross margins in the coming months.

The above factors will impede the growth trend of the domestic pharmaceutical industry. ICI Pakistan's Pharmaceutical business will however continue to drive its top-line growth through the introduction of innovative products in the local market and the opening of new export markets. Moving forward, the business will continue to focus on reducing the cost of production through improved plant capacity utilisation and manufacturing efficiencies.

Animal Health Business



During the period under review, the Animal Health business delivered a Net Turnover of PKR 1,228 million which is 22% higher than the SPLY, with the livestock and poultry segments delivering a growth of 18% and 32% respectively. Resultantly, Operating Profit for the period under review stood at PKR 203 million compared to PKR 77 million in the SPLY, delivering growth of 164%.

Driving these results is the strong performance of the locally manufactured Farmer's Choice portfolio in both the livestock and poultry segments. Moreover, the poultry biologicals portfolio including the Company's flagship CAVAC vaccines delivered a strong performance as compared to the SPLY.

Global supply chain issues and vessel shortages were major challenges during the quarter under review, which impacted the timely availability of key raw materials. This combined with a considerable devaluation of local currency during the quarter posed a challenge for the Animal Health business profitability. However, the business was able to effectively manage the situation by focusing on a better product mix and leveraging its brand equity.

Overall, the business remained on track to deliver sustainable growth despite external challenges through a robust portfolio of products catering to the livestock and poultry markets which are aligned with Pakistan's economic requirements.

Chemicals & Agri Sciences Business



The Chemicals & Agri Sciences business achieved a Net Turnover of PKR 2,335 million for the quarter under review, which is 17% higher as compared to the SPLY.

The Operating Profit of the business for the quarter under review recorded at PKR 283 million, is 36% higher compared to the SPLY. The growth in results was driven on the back of improved demand and consumption scenarios, a strong focus on margin optimisation and operational excellence.

The Chemicals segment has benefited from the strong and consistent growth of the manufacturing sector, amid continued economic recovery. Despite the difficulties faced last year, prospects of the Agri Sciences business are positive owing to favourable weather conditions and an optimistic outlook for the next cotton season.

The Masterbatches segment has also continued its growth momentum, with a strong focus on new products and technical development. This has helped the business to increase its market share whilst cementing its position as a trusted quality supplier.

Going forward, volatility in global commodity prices, a surge in sea freights and the tight availability of vessels are expected to pose challenges. The business is, however, committed to overcoming these challenges through operational excellence and embracing innovation, whilst remaining focused on delivering robust results.

Future Outlook

The global rollout of accelerated vaccination programmes have helped mitigate the negative economic impacts of the COVID-19 pandemic. These vaccination programmes successfully brought about a tighter control on the spread of COVID-19, allowing the major global economies to ensure business continuity, in turn resulting in a stronger rebound in demand.

The economic recovery in Pakistan was better than anticipated, with unprecedented activity in the construction and allied industries and strong performance of large-scale manufacturing (LSM).

Going forward, the economy is expected to continue its recovery path, supported by improving business activity, a steady vaccine rollout, and economic stimulus measures.

Despite economic resilience and recovery, rising debt and inflation, weakening currency, bullish trend of commodity prices, record surge in sea freight, and unstable geopolitical tensions will continue to pose challenges. The devaluation of the Pakistani Rupee and volatile global commodity prices will pose threats to business profitability in the coming quarters of FY' 2021-22.

ICI Pakistan Limited is cognisant of the challenges induced by COVID-19. However, the Company remains confident and focused on minimising these negative impacts by leveraging its diversified product portfolio along with proactively Cultivating Growth to deliver top-quartile results in line with its core value of delivering enduring stakeholder returns.

Composition of the Board

In line with the requirements of the Listed Companies (Code of Corporate Governance) Regulations, 2019, the Company encourages representation of Independent and Non-Executive Directors, as well as gender diversity, on its Board.

The current composition of the Board is as follows:

Total number of Directors:

(a) Male: 7 (b) Female: 1

Composition:

(i) Independent Directors: 2 (ii) Non-Executive Directors: 4 (iii) Executive Directors: 2

Muhammad Sohail Tabba Chairman / Director

Dated: October 25, 2021

Karachi

Asif Jooma
Chief Executive

بورڈ کی تشکیل

لٹو کمپنیز (کوڈ آف کارپوریٹ گورننس)ریگولیشنز 2019 کی تعمیل میں، کمپنی اپنے بورڈ میں آزاداور نان ایگزیٹیوڈ ائریکٹرز کی نمائندگی کے ساتھ خواتین کی شمولیت کے لیے بھی

-2009

بورڈ کی موجود تشکیل درج ذیل ہے:

ڈائر کیٹرز کی کل تعداد

الف) مرد:7

ب) خواتين:1

نشكيل:

i) آزاد ڈائر یکٹرز:2

ii) نان الگزيكڻو دُائر يكٹرز:4

iii) الكَّزيكِيُّودُّارُ يَكِيُّرُدُ: 2

Aug Jonne

آصف جمعه

چيف ايگزيکڻيو

محرضهبل ثبا

چيئر مين/ ڈائر يکٹر

تاريخ: 25ا كتوبر2021

کراچی

مستقبل يرنظر

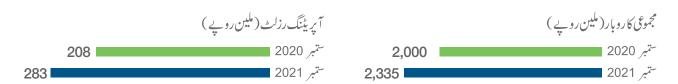
عالمی طور پر ویکسین پروگرام شروع ہونے ہے Covid-19 کی وباء کے معاشی طور پرمنٹی اثرات میں کمی آرہی ہے۔ ان ویکسین پروگراموں سے اس وباء کے بھیلاؤ پرکنٹرول ہونے سے بڑی عالمی معیشتوں کواپنے کاروباری امور جاری رکھنے کی اجازت ملی ہے جس کے نتیجے میں طلب میں زبر دست اضافہ دیکھا جارہا ہے۔ پاکستان میں بھی معاشی بھالی توقع سے بہتر رہی ، اس سلسلے میں کنسٹرکشن اور متعلقہ صنعتوں میں شاندار سرگرمیوں کے ساتھ لارج اسکیل میں فیکیچرنگ کی بہترین کارکردگی اورا طمینان بخش ایکسپورٹس کے ساتھ ریمیٹینسز میں ریکارڈ اضافہ دیکھا جارہا ہے۔

مزید برال،معیشت کی بحالی جاری رہنے کی امید کی جار ہی ہے جس میں کاروباری سرگرمیوں میں بہتری، ویکسین پروگرام کا جاری رہنااورمعیشت کی بہتری کے اقدامات معاون ثابت ہوں گے۔

معاثی بحالی اوراستحکام کے باوجود، بڑھتا ہوا قرض اورمہنگائی، کرنسی کا کمزور ہونا، اجناس کی قیمتوں میں اضافہ، بحری فریٹس میں ریکارڈ اضافہ اورعلاقائی طور پرسیاسی تناؤ کی صورتحال مسائل پیدا کرسکتے ہیں۔خاص طور پر اجناس کی قیمتوں میں اتار چڑھاؤ کی کیفیت کاروباری منافع کے لیے خطرہ ثابت ہوسکتے ہیں۔

آئی سی آئی پاکستان کمیٹلہ Covid-19 کے سبب پیدا ہونے والے مسائل سے باخبر ہے۔ تا ہم کمپنی اپنے وسیع پروڈ کٹ پورٹ فولیو کے بہتر استعال کے ساتھ اپنے اسٹیک ہولڈرز کے مفاد کے لیے اعلیٰ نتائج کی فراہمی کے پیش نظر ترقی کے مواقع پیدا کرنے''والے اپنے عزم پرموثر انداز میں کوشاں ہے۔ مقامی کرنسی کی قدر میں کمی نے اینمل ہیلتھ برنس کے منافع پرمنفی اثر ڈالا، تاہم برنس اپنے برانڈ ایکوئٹی اور بہتر پروڈ کٹ مکس سے صورتحال کو اپنے ق میں کرنے میں کامیاب رہا۔ مجموعی طور پر برنس نے خارجی مسائل کے باوجود اپنے لائیواسٹاک اور پولٹری کے مارکیٹس میں اپنے پروڈ کٹ پورٹ فولیو کے ذریعے ترقی کے استحکام کو یقینی بنایا، یہ مارکیٹس پاکستان کی معاشی ضروریات کے مطابق کردارادا کر رہی ہیں۔





کیمیکلزاورا یگری سائنسز برنس نے زیر جائزہ سیماہی کے دوران 2.335 ملین روپے کا مجموعی کاروبار کیا ہے جو کہ گزشتہ سال کے اسی عرصہ کے مقابلے میں 17 فیصد زائد ہے۔

زیر جائزہ سہ ماہی کے دوران برنس کا کاروباری منافع 283ملین روپے ہے جو کہ گزشتہ سال کی اسی مدت کے مقابلے میں 36 فیصدزا ئد ہے۔ بیتر قی بڑھتی ہوئی طلب، فرونت میں اضافے اور کاروباری وانتظامی مہارت اور منافع سے حاصل ہونے والی زائد آمدنی سے حاصل ہوئی۔

کیمیکلز برنس نے معاشی بحالی کے نتیج میں مینوفیکچرنگ کے شعبے میں بھر پوراور سنتحکم ترقی سے فائدہ اٹھایا۔ گزشتہ سال کے دوران مشکلات کے باوجود،ایگری سائنسز برنس میں بہتر مستقبل کی امید ہے کیونکہ بہتر موسمی حالات اور آئندہ کیاس کے موسم میں زبر دست ترقی کی توقع کی جارہی ہے۔

ماسٹر پیچز برنس میں بھی نئی پروڈکٹس اورٹیکینیکل ترقی پر توجہ دینے سے بہتری کا سلسلہ جاری ہے۔اس کی بدولت برنس کواپنے مارکیٹ شیئر میں اضافہ کے ساتھ ایک بلاعتماد اور معیاری سپلائز کی پوزیشن حاصل کرنے میں مدد ملی۔

مزید براں، عالمی طوپر،اجناس کی قیمتوں میں اتار چڑھاؤ، بحری فریٹس میں اضافہ ورویسلز کی دستیا بی میں دشواری سے مسائل پیدا ہوسکتے ہیں۔ تاہم برنس ان مسائل پرآپریشنل مہارت اور جدت کی بدولت قابو پاتے ہوئے زبر دست نتائج حاصل کرنے کے لیے کوشاں ہے۔

فارماسيوليكلز برنس



فارماسیوٹیکلزی مقامی انڈسٹری میں 30 ستمبر 2021 کونتم شدہ سے ماہی کے دوران تیزی کار ججان رہا،جس کی بدولت پیچھلے سال کی اسی مدت کے مقابلے میں تقریباً 20 فیصد اضافہ واقع ہوا۔ فارماسیوٹیکل انڈسٹری پیچھلے سال کی اسی مدت کے دوران 19-Covid کی بدولت ہونے والے لاک ڈاون سے بہت متاثر ہوئی تھی۔ آئی سی آئی پاکستان کے فارماسیوٹیکلز برنس نے اس مدت کے دوران مارکیٹ میں زبردست کارکردگی کا مظاہرہ کرتے ہوئے گزشتہ سال کی اسی مدت کے مقابلے میں 28 فیصدتر قی کے ساتھ 2,094 ملین روپ کا مجموعی کاروبار کیا۔ زیرجائزہ مدت کا کاروباری منافع 333 ملین روپ بنتا ہے جو کہ گزشتہ سال کی اسی مدت کے مقابلے میں تین گنا زائد ہے۔ بینتائج بیانت کی صلاحیت کے بھر پوراستعال، مینوفیکی پروسیس کی اہلیت اور بہتر سیار مکس کی بدولت ہیں۔

ویکسین پروگراموں کی کامیابی کے نتیجے میں عالمی طلب میں اضافہ سے اجناس کی قیمتوں اور شینگ اخراجات میں کئی گنااضافے کا سبب بنااور نتیجناً خام مال اور پیکنگ مٹیریل کی قیمتوں میں کی گنااضافے ہو گیا ہے جس سے مینوفیکچرنگ قیمتوں میں مزید اضافہ ہو گیا ہے جس سے مینوفیکچرنگ سرگرمیوں میں کی کے ساتھ عالمی سپلائی چین میں خلل واقع ہوا، اس پوری صور تحال میں مقامی کرنسی کی قدر میں کی اور مہنگائی بڑھ گئی۔ان عوامل سے تعین شدہ قیمتوں اور مارکیٹ ریگولیشن میں کاروبار کو چلانے کے اخراجات میں اضافہ ہوجائے گاجس سے آنے والے مہینوں میں مجموعی منافع پرمنفی اثرات مرتب ہوں گے۔

مذکورہ بالاعوامل سےمقامی فارماسیوٹیکلز کی صنعت کے ابھرتے ہوئے ٹرینڈ پرمنفی اثر پڑے گا۔ آئی سی آئی پاکستان کا فارماسیوٹیکلز برنس اس کے باوجودا پنی ٹاپ لائن ترقی کو جاری رکھنے کے لیے مقامی مارکیٹ میں جدید پروڈ کٹس اورنٹی ایکسپورٹ مارکیٹس متعارف کراتی رہے گی۔مزید براں، برنس پلانٹ کی صلاحیت اورمینوفیکچرنگ اہلیت کو بروئے کارلاکر پروڈ کشن کے اخراجات میں کی پرتوجہم کوزر کھے گا۔

الينمل ميلتط برنس



زیر جائزہ مدت کے دوران، اینمل ہمیلتھ برنس نے 1,228 ملین روپے کا مجموعی کاروبار کیا جو کہ لائیواسٹا ک اور پولٹری کے شعبہ جات میں بالتر تیب 18 فیصد اور 32 فیصد ترقی کی بدولت گزشتہ سال کی اسی مدت کے مقابلے میں 22 فیصد زائد ہے۔ نتیجتاً برنس کا کاروباری منافع 203 ملین روپے رہا جو گزشتہ سال کی اسی مدت کے مقابلے میں 164 فیصد زائد ہے۔

مذکورہ نتائج مقامی طور پر تیار کردہ لائیواسٹاک اور پولٹری شعبوں میں فارمرز چوائس پورٹ فولیو کی زبردست کارکردگی کے سبب حاصل ہوئے۔اس کےعلاوہ، پولٹری کے بائیولاجیکل پورٹ فولیو کے ساچھ پین کے اہم CAVAC ویکسیز کی شاندار کارکردگی نے بھی گزشتہ سال کی اسی مدت کے مقابلے میں بہتر نتائج برآمد کئے۔

زیرجائزہ سے ماہی کے دوران عالمی سپلائی چین کے مسائل اور ویسلز کی کمی بڑے معاملات تھے جن سے اہم خام مال کی ترسیل میں تاخیر ہوئی۔اس کے ساتھ سے ماہی کے دوران

سوڈ اایش برنس



زیرہ جائزہ مدت کے دوران Covid-19کے سبب لاک ڈاؤنز سے متاثر ہونے والی معیشت میں بحالی کی بدولت سوڈ االیش مارکیٹ میں مشحکم ترقی دیکھی گئی۔ آئی سی آئی یا کتان کی سوڈ االیش ایکسپورٹس سمیت ٹوٹل کاروبارگزشتہ سال کے اس عرصہ کے مقابلے میں 34اضافے کے ساتھ 5,163ملین رویے رہا۔

زیر جائزہ مدت کے دوران گلاس کے شعبے کی سلز کے علاوہ تمام بڑے شعبہ جات کی سلز گزشتہ سال کی اسی مدت کے مقابلے میں زائدر ہی ۔ ترقی میں اضافہ خاص طور پر بازار، سیلیکیٹ اورڈ ٹر جنٹ کے شعبوں کی جانب سے ہوا۔ ٹیکسٹائل اور لانڈری کے شعبوں سے زبر دست طلب کی بدولت ان شعبوں میں مثبت رجحان دیکھا گیا۔ ترکی سے امپورٹس کی ڈمپینگ کے سبب گلاس کے شعبے کی سیلز پرمنفی اثرات مرتب ہوئے۔

برنس کوتر کی سے امپورٹس کے ساتھ کو تلے، آرایل این جی اور بحری فریٹ کی قیمتوں میں غیر متوقع اضافے کے سبب بھی مسائل کا سامنا ہے ۔ ان مسائل کے باوجود، سوڈ اایش برنس کا کاروباری منافع گزشتہ سال کی اسی مدت کے مقابلے میں 24 فیصدا ضافے کے ساتھ 983 ملین روپے رہا۔ چونکہ سیز کی مقدار میں اضافے اور پلانٹ آپریشنز کے بہتر استعمال سے شاندار نتائج حاصل کئے گئے جن پر 2021-202 کی پہلی سے ماہی کے دوران خام مال اور بجلی کی قیمتوں میں اضافے نے جزوی طور پرمنفی اثر ات مرتب کئے۔

سوڈا ایش کے برنس نے خود کو بااعتاد علاقائی ایکسپورٹر کے طور پر قبول کرالیا ہے اور ریجن کے مشہور برانڈز کا پرائمری سپلائر بیننے میں کامیاب رہا ہے۔ برنس نے 22-2011 کی پہلی سے ماہی کے دوران 3.8ملین ڈالرز کی ایکسپورٹس کے ساتھ بہتر منافع حاصل کیا۔

مذکورہ بالا کےعلاوہ، برنس کی جانب سے ترکی سے سوڈ اایش کی غیر مسابقتی امپورٹس پرپابندی کی درخواست نیشنل ٹیرف کمیشن میں زیرغور ہے ۔غیرا قتصادی قیمتوں پر ہونے والی بڑی امپورٹس سے مقامی مینوفیکچررز کونقصان لاحق ہوگا۔

مقامی مارکیٹ کی طلب میں بہتری کی توقع کی جارہی ہے کیونکہ نے گلاس فرنیس شروع ہونے جارہے ہیں۔اسی طرح ، ٹیکسٹائل اورلانڈری کے شعبوں کی زبر دست طلب کے نتیج میں بازار ،سیلیکیٹ اورڈٹر جنٹ کے شعبہ جات کی سیز میں بہتری واقع ہوگی۔

ا یکسپورٹ کے محاذیر، بزنس نے اپنے مارکیٹس کی رسائی کومزید مضبوط کرنے اور فریٹس کے اخراجات میں مزید کی کے ذریعے سپلائی چین کودوبارہ منظم کرنے پر کام جاری رکھا جواہے۔

پولینسٹر اسٹیبل فائبر برنس (PSF)



زیرجائزہ مدت کے دوران، عالمی طور پر ویکسین پروگرام میں تیزی دیکھی گئ جس سے Covid-19 کی وباء کے اثرات میں کمی وقع ہوئی۔ وباء پر کنٹرول کے سبب دنیا کی بروباؤے برائزہ مدت کے دوسری جانب، بحری فریٹ میں اضافے اور ویسلز کی غیر موجود گی پروباؤ کے سبب عالمی طور پر سپلائی چین میں خلل واقع ہوا۔

پولیئسٹر برنس کا مجموعی کاروبار گزشتہ سال کے مقابلے میں 34 فیصداضا نے کے ساتھ 7,368 ملین روپے رہا،جس میں فیڈ اسٹاک کی قیمتوں اور بحری فریٹس کی قیمتوں میں اضافے کے ساتھ ٹیکسٹائل انڈسٹری کی طلب میں زبر دست اضافیہ وناہے۔

مجموعی بنیادوں پر،679 ملین روپے کے کاروباری منافع کے ساتھ، پولیئسٹر برنس نے گزشتہ سال کی اسی مدت کے مقابلے میں 76 فیصد ترقی کی جس کی وجہ علاقائی طور پر منافع بخش صور تحال ہے۔اس کے علاوہ، برنس کی جانب سے اخراجات پر کنٹرول اور صلاحیتوں کے بہتر استعال سے بہتر منافع حاصل ہوا۔

سال22-2021 کی پہلی سے ماہی کے دوران، خام تیل کی اوسط قیت میں گزشتہ سال کی اسی مدت کے مقابلے میں 68 فیصدا ضافہ ہوا، خام تیل کی قیمتوں کے ساتھ، پیرا زائلین (PX) کی اوسط قیمت میں گزشتہ سال کی اسی مدت کے مقابلے میں 69 فیصدا ضافہ ہوا۔ فیڈ اسٹاک قیمتوں کی ٹریکنگ سے پیور ٹیرفتھلک ایسڈ (PTA) اور مونو ایسٹھائلین گلائیکول (MEG) کی اوسط قیمتیں گزشتہ سال کی اسی مدت کے مقابلے میں بالترتیب 60 فیصد اور 51 فیصد بڑھ گئیں۔

فیول کی قیمتوں میں اضافے کار جمان برقر ارر ہاجس کی بدولت فزنیس آئل اور کو ئلے کی قیمتوں میں بالترتیب47 فیصد اور 25 فیصد اضافہ دیکھا گیا۔ تا ہم ٹیکسٹائل سیکٹر کوگیس کی سپلائی 6.5امریکی ڈالر فی MMbtu کے ساچھ تبدیل نہیں ہوئی۔ نتیجتاً گزشتہ سال کی اسی مدت کے مقابلے میں بجلی کے اخراجات 27 فیصد زائدر ہے۔

کپاس کے حوالے سے مقامی اور عالمی مارکیٹوں میں سپلائی میں کمی کے سبب قیمتوں میں اضافید دیکھا گیا۔ کپاس کی مقامی اور عالمی قیمتوں میں گزشتہ سال کی اسی مدت کے مقالبے میں بالترتیب 46 فیصداور 57 فیصداضافہ ہوا۔

علا قائی PSF مارکیٹ کے حوالے سے، نارمجھ ایسٹ ایشیا FOB-PSF کی اوسط قیمت گزشتہ سال کی اسی مدت کے مقابلے میں 41 فیصد بڑھ گئی۔ بحری فریٹس کی کمی، فیڈ اسٹاک قیمتوں میں استحکام اور روپے کی ناقدری کے نتیجے میں، مقامی بی ایس ایف کی اوسط قیمت میں گزشتہ سال کی اسی مدت کے مقابلے میں 42 فیصد اصافہ ہوا۔

مستقبل میں،طلب میں بحالی کے سبب کروڈ آئل کی مارکیٹوں میں استحکام کی توقع ہے۔اوپیک پلس کے حالیہ اجلاس میں اعلان کیا گیا کہ منصوبہ بندی کے تحت قیمتوں میں اضافے کے مقابلے میں آؤٹ پٹ میں اضافے کو جاری رکھا جائے گا۔اس کے علاوہ چین میں''دوہر کے کنٹرول'' کی پالیسی پرعمل در آمداور کو تلے میں کمی سے ملک کی ٹیکسٹائیل انڈسٹری کے منافع پرمنفی اثرات مرتب ہوں گے۔ آنے والے دنوں میں اس صور تحال سے ریجن میں فیڈ اسٹاک اور فائبر کی موجودگی متاثر ہونے سے قیمتوں میں اضافہ ہوگا۔

ڈ ائریکٹرز کا جائزہ برائے سے ماہی ختم شدہ 30 ستمبر 2021

ڈ ائریکٹرزا پناجائزہ برائے سے ماہی ختم شدہ 30 ستمبر 2021 بشمول کمپنی کے غیر آ ڈٹ شدہ مالیاتی گوشوارے پیش کرتے ہوئے نوشی محسوس کررہے ہیں۔

سہ ماہی کے دوران مجموعی کاروبار 18,187ملین روپے رہا جو کہ گزشتہ سال کی اسی مدت کے مقابلے میں 31 فیصدزا ئدہے۔تمام بزنسز نے زبر دست کار کردگی دکھائی جبکہ پولیئسٹر اور سوڈ اایش بزنسز نے گزشتہ سال کی اسی مدت کے مقابلے میں شاندار کار کردگی کے ساتھ 34 فیصدزا ئدمنا فع حاصل کیا۔ فار ماسیوٹیکلز ، اینمل ہیلتھ اور کیمیکلز اینڈ ایگری سائنسز بزنسز نے بالترتیب 32 فیصد و 17 فیصدزا ئدمنا فع حاصل کرنے میں کامیابی حاصل کی۔

زیر جائزہ سہ ماہی کا آپریٹنگ رزلٹ گزشتہ سال کے اس عرصہ کے مقابلے میں 56 فیصداضا فے کے ساتھ 2,480ملین روپے ہے۔ تمام بزنسز کی بہتر کارکردگی سے ایسے نتائج حاصل ہوئے بلخصوص پوئٹیسٹر ، فار ماسیوٹیکلز اورا پینمل ہیلتھ بزنسز نے اس کارکردگی میں اہم کر دارا دا کیا۔

پولیئسٹر برنس کا شاندار نتیجہ دیگرعوامل سے ساتھ ٹیکسٹائل سے شعبے کی شاندار کارکردگی ، فائدہ مندعلا قائی صورتحال کی مرہون منت ہے۔ فار ماسیوٹیکلز برنس میں بہتر نتیجہ کی وجسیلز مکس ، اضافی صلاحیت اورمینوٹیکچرنگ سہولت کا بہتر استعال ہے۔ جبکہ انیمل ہیلتھ برنس کی بہتر کارکردگی میں اس کے لائیواسٹاک اور پولٹری کے شعبہ جات میں موجود فارمرز چوائس پورٹ فولیومیس ترتی ہونا شامل ہے۔ کیمیکلز اورا یگری سائنسز کے برنس نے صارفین کی طلب میں تیزی سے ہونے والی بحالی سے بہتر نتائج حاصل ہوئے۔

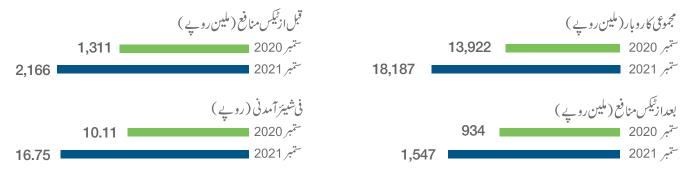
ا جناس کی قیمتوں میں اتار چڑھاؤ، خاص طور پر کو ئلے کی قیمتوں میں اضافہ کی وجہ ہے بجلی کے اخراجات بڑھے جس سے منافع پرمنفی اثرات مرتب ہوئے۔اس کے ساتھ بحری فریٹ اور ویسلز کی موجود گی میں کمی سے ہونے والی مہنگائی اور مقامی کرنسی کی قدر میں کمی سے مہنگائی کے سبب سے ماہی میں مسائل رہے۔

30 جون 2021 کومنعقدہ کمپنی کے غیر معمولی اجلاس عام میں کمپنی کے شیئر ہولڈرز کی منظوری کے بعد ، کمپنی نے نیوٹری پاکتان (پرائیویٹ) کمیٹڈ میں 11 فیصد شیئر ہولڈنگ اور کی منظوری کے بعد ، کمپنی نے نیوٹری کومورینا گا (پرائیویٹ) کمیٹڈ میں انضام کے تمام ضروری مارکی گئی جس کے بعد ٹوٹل شیئر ہولڈنگ 51 فیصد بن جاتی ہوٹری کو پاکتان (پرائیویٹ) کمیٹڈ کے نیوٹری کومورینا گا (پرائیویٹ) کمیٹڈ میں انضام کے تمام ضروری کو اور مات پورے کئے جارہے ہیں ، اس انضام کا مقصد نیوٹریشن برنس کو یکجا کرنا اور ہم آ ہنگی پیدا کرنا ہے۔

تمام بزنسز کی کاروباری مہارت کے نتیج میں،سہ ماہی کے لیے بعداز ٹیکس منافع گزشتہ سال کی اسی مدت کے مقابلے میں 66 فیصداضا نے کے بعد 1,547 ملین روپے بنتا ہے۔ مالیاتی اخراجات میں 38 فیصد کمی کے ساتھ کاروباری منافع مزید بہتر ہوا۔ قرضہ جات کی سطح میں قابل قدر کمی اورزیادہ کیش کی بدولت مالیاتی اخراجات کم رہے۔ تاہم سہ ماہی کے دوران امریکی ڈالر کے مقابلے میں پاکستانی روپے کی 4 فیصد ناقدری ہے ہونے والے ایکیجینج نقصان کی جزوی تلافی ہوئی۔

سہ ماہی کے لیے ہرایک شیئر پرمنافع (EPS) گزشتہ سال کی اسی مدت کے مقابلے میں 66 فیصد اضافے کے ساتھ 16.75 روپے بنتا ہے۔

سهمایی ختم شده 30 ستمبر 2021	سەماىي ختم شدە 30ستمبر2020	
18,187	13,922	مجموعی کاروبار(ملین روپ)
2,166	1,311	قبل از لیکس منافع (ملین روپے)
1,547	934	بعداز ٹیکس منافع (ملین روپے)
16.75	10.11	فی شیئر آمدنی (روپے)



Condensed Interim Unconsolidated Statement of Financial Position

As at September 30, 2021

		Amo	unts in PKR '000
	Note	September 30, 2021 (Unaudited)	June 30, 2021 (Audited)
ASSETS		(Cildudison)	(,
Non-current assets			
Property, plant and equipment	4	20,529,756	19,379,813
Intangible assets	5	1,676,138	1,678,401
Right-of-use assets	6	214,144	234,202
		22,420,038	21,292,416
Long-term investments	7	4,466,958	3,696,776
Long-term loans	8	619,876	611,439
Long-term deposits and prepayments		44,808	39,703
		5,131,642	4,347,918
		27,551,680	25,640,334
Current assets	I	4 000 000	1 001 101
Stores, spares and consumables	0	1,088,203	1,094,184
Stock-in-trade	9	11,701,316	11,286,373
Trade debts		3,391,100	2,653,804
Loans and advances		832,750	724,296 493,492
Trade deposits and short-term prepayments		568,418	,
Other receivables Taxation - net		1,202,206	1,502,697
		324,422	174,407
Cash and bank balances		240,688 19,349,103	233,978 18,163,231
Total assets		46,900,783	43,803,565
Authorised capital 1,500,000,000 (June 30, 2021: 1,500,000,000) ordinary shares of PKR 10 each		15,000,000	15,000,000
Issued, subscribed and paid-up capital		10,000,000	10,000,000
92,359,050 (June 30, 2021: 92,359,050) ordinary shares of PKR 10 each		923,591	923,591
Capital reserves		309,643	309,643
Revenue reserve - unappropriated profit		22,337,402	22,645,974
Total equity		23,570,636	23,879,208
Non-current liabilities			
Provisions for non-management staff gratuity		121,505	118,587
Long-term loans	10	3,348,663	3,495,927
Lease liabilities	11	158,166	171,533
Deffered income - Government grant	12	260,239	139,234
Deferred tax liability - net	13	1,289,160	1,363,479
	<u>'</u>	5,177,733	5,288,760
Current liabilities	1	40 504 670	40.004.400
Trade and other payables		12,591,679	10,991,460
Accrued mark-up	4.4	99,622	122,191
Short-term financing	14	3,711,811	1,799,122
Current portion of long-term loans	44	1,479,452	1,476,690
Current portion of lease liabilities	11	79,963	94,102
Current portion of deffered income - Government grant	12	91,925	52,746
Unclaimed dividend		97,962	99,286
		18,152,414	14,635,597
Total equity and liabilities		46,900,783	43,803,565
	4-		

Contingencies and commitments

The annexed notes from 1 to 25 form an integral part of the condensed interim unconsolidated financial statements.

Muhammad Sohail Tabba Chairman / Director Asif Jooma
Chief Executive

15

Condensed Interim Unconsolidated Statement of Profit or Loss (Unaudited)

For the Quarter Ended September 30, 2021

	Amounts in PKR '00	
	For the Fo	
	3 months	3 months
	ended	ended
	September 30,	September 30,
	2021	2020
Net turnover - note 16	18,186,717	13,922,211
Cost of sales - note 16 and 17	(14,177,466)	(11,092,322)
Gross profit	4,009,251	2,829,889
Selling and distribution expenses	(1,112,401)	(879,876)
Administration and general expenses	(416,485)	(360,796)
Operating result - note 16	2,480,365	1,589,217
Finance costs	(127,301)	(203,925
Exchange loss	(86,574)	(5,116)
Workers' profit participation fund	(113,998)	(69,010
Workers' welfare fund	(48,206)	(34,084)
Other charges	(8,849)	(9,639
· ·	(384,928)	(321,774
Other income	70,534	43,753
Profit before taxation	2,165,971	1,311,196
Taxation - note 18	(618,895)	(377,476)
Profit after taxation	1,547,076	933,720
_		
Basic and diluted earnings per share (PKR)	16.75	10.11

The annexed notes from 1 to 25 form an integral part of the condensed interim unconsolidated financial statements.

Muhammad Sohail Tabba

Chairman / Director

Asif Jooma

Chief Executive

Atif Aboobukar

Chief Financial Officer

Condensed Interim Unconsolidated Statement of Other Comprehensive Income (Unaudited)

For the Quarter Ended September 30, 2021

Amounts in PKR '000

For the 3 months ended September 30, 2021 For the 3 months ended September 30, 2020

933,720

Profit after taxation 1,547,076 933,720

Other comprehensive loss

Net loss on cash flow hedges

(8,466)	-

1,538,610

The annexed notes from 1 to 25 form an integral part of the condensed interim unconsolidated financial statements.

Muhammad Sohail Tabba

Chairman / Director

And some

Asif Jooma
Chief Executive

Condensed Interim Unconsolidated Statement of Changes in Equity For the Quarter Ended September 30, 2021

				Amoun	ts in PKR '000
	Issued, subscribed and paid-up capital	Capital reserves	Surplus on revaluation of property, plant and equipment	Revenue reserve - unappropriated profit	Total
As at July 1, 2020 (Audited)	923,591	309,643	-	18,998,573	20,231,807
Final dividend for the year ended June 30, 2020 @ PKR 5.00 per share				(461,796)	(461,796
Profit for the period	_	-	-	933,720	933,720
Total comprehensive income	-	-	-	933,720	933,720
As at September 30, 2020 (Unaudited) - restated	923,591	309,643	-	19,470,497	20,703,731
Interim dividend for the year ended June 30, 2021 @ PKR 20.00 per share	_	_	_	(1,847,182)	(1,847,182
Profit for the period	-	-	-	5,025,726	5,025,726
Other comprehensive loss for the period - net of tax	-	-	-	(3,067)	(3,067
Total comprehensive income	-	-	-	5,022,659	5,022,659
As at June 30, 2021 (Audited)	923,591	309,643	-	22,645,974	23,879,208
Final dividend of PKR 20.00 per share for the year ended June 30,2021	-	-	-	(1,847,182)	(1,847,182)
Profit for the period	-	-	-	1,547,076	1,547,076
Other comprehensive income for the period - net of tax	-	=	-	(8,466)	(8,466
Total comprehensive income	-	-	<u>-</u>	1,538,610	1,538,610
As at September 30, 2021 (Unaudited)	923,591	309,643	-	22,337,402	23,570,636

The annexed notes from 1 to 25 form an integral part of the condensed interim unconsolidated financial statements.

Muhammad Sohail Tabba

Chairman / Director

Asif Jooma Chief Executive

Condensed Interim Unconsolidated Statement of Cash Flows (Unaudited)

For the Quarter Ended September 30, 2021

	September 30,	nounts in PKR '000 September 30,
	2021	2020
Cash flows from operating activities		
	4 469 667	2.652.762
Cash generated from operations - note 19	1,468,667	2,652,763
Payments for:		
Non-management staff gratuity and eligible retired employees' medical scheme	(4,266)	(3,972
Staff retirement benefit plans	(10,591)	(10,438
Taxation	(843,228)	(207,381
Interest	(121,447)	(245,801
Net cash generated from operating activities	489,135	2,185,171
Cash flows from investing activities		
Capital expenditure	(1,609,610)	(343,894
Proceeds from disposal of operating fixed assets	2,850	2,785
Interest received on bank deposits	1,465	9,502
Investment in subsidiary	(770,182)	(255,000
Net cash used in investing activities	(2,375,477)	(586,607
Cash flows from financing activities		
Payment against finance lease liability *	(34,556)	(35,348
Long-term loans obtained *	509,271	879,579
Long-term loans repaid *	(493,028)	(185,054
Dividends paid	(1,324)	(735
Net cash (used) / generated from financing activities	(19,637)	658,442
Net (decreased) / increased in cash and cash equivalents	(1,905,979)	2,257,006
Cash and cash equivalents at the beginning of the period	(1,565,144)	(3,152,778
Cash and cash equivalents at the end of period (Ref. 1)	(3,471,123)	(895,772
Ref. 1: Cash and cash equivalents at the end of period comprise of:		
Cash and bank balances	240,688	278,462
Short-term financing	(3,711,811)	(1,174,234
	(3,471,123)	(895,772

^{*} No non-cash items are included in these activities

The annexed notes from 1 to 25 form an integral part of the condensed interim unconsolidated financial statements.

Muhammad Sohail Tabba Chairman / Director Asif Jooma
Chief Executive

Notes to the Condensed Interim Uncosolidated Finacial Statements

For the Quarter Ended September 30, 2021

Amounts in PKR '000

1 Status and nature of business

ICI Pakistan Limited ("the Company") is incorporated in Pakistan and is listed on the Pakistan Stock Exchange Limited. The Company is engaged in the manufacturing of polyester staple fibre, POY chips, soda ash, specialty chemicals, sodium bicarbonate, polyurethanes and pharmaceutical products; marketing of seeds, toll manufactured and imported pharmaceuticals and animal health products; and merchanting of general chemicals and manufacturing of masterbatches. It also acts as an indenting agent and toll manufacturer. The Company's registered office is situated at 5 West Wharf, Karachi.

These are the separate condensed interim unconsolidated financial statements of the Company in which investment in subsidiaries and associate is stated at cost less impairment losses if any.

2 Statement of compliance

These condensed interim unconsolidated financial statements have been prepared in accordance with the accounting and reporting standards as applicable in Pakistan for interim financial reporting. The accounting and reporting standards as applicable in Pakistan for interim financial reporting comprise of:

- International Accounting Standard (IAS) 34, Interim Financial Reporting, issued by International Accounting Standard Board (IASB) as notified under Companies Act, 2017;
- Islamic Financial Accounting Standards (IFAS) issued by the Institute of Chartered Accountants of Pakistan as notified under Companies Act, 2017; and
- Provisions of and directives issued under the Companies Act, 2017.

Where the provisions of and directives issued under the Companies Act, 2017 differ with the requirements of IAS 34, the provisions of and directives issued under the Companies Act, 2017 have been followed.

3 Significant accounting policies

The accounting policies and methods of computation adopted for the preparation of these condensed interim unconsolidated financial statements are the same as those applied in the preparation of the annual unconsolidated audited financial statements as at and for the year ended June 30, 2021.

		September 30, 2021 (Unaudited)	June 30, 2021 (Audited)
4	Property, plant and equipment		
	Operating fixed assets - at net book value Capital work-in-progress - at cost - Note 4.2	15,957,164	16,347,168
	Civil works and buildings	506,332	225,852
	Plant and machinery	2,989,725	1,825,616
	Advances to suppliers / contractors	1,076,535	981,177
		4,572,592	3,032,645
	Total property, plant and equipment	20,529,756	19,379,813

4.1 Following is the cost of operating fixed assets that have been added / disposed off during the quarter ended September 30, 2021:

	Additions / Transfers		Disposals at n	et book value
	September 30, June 30, 2021 2021 (Unaudited) (Audited)		September 30, 2021 (Unaudited)	June 30, 2021 (Audited)
Freehold land	-	641	-	-
Lime beds on freehold land	-	9,854	-	-
Buildings on freehold land	3,865	3,709	-	96
Buildings on leasehold land	1,863	82,299	-	8,588
Plant and machinery	175,516	966,764	-	14,967
Rolling stock and vehicles	4,310	-	-	7,677
Furniture and equipment	37,039	93,601	-	3,387
_	222,593	1,156,868	-	34,715

		Amo	unts in PKR '000
		September 30, 2021 (Unaudited)	June 30, 2021 (Audited)
4.2	Following is the movement in capital work-in-progress during the period / year: Opening balance	3,032,645	1,231,187
	Transfer upon amalgamation Addition during the period / year	1,709,356	2,872,141
	radian daing the pariour you.	4,742,001	4,103,328
	Transferred to operating fixed assets	(169,410)	(1,070,683)
	Closing balance	4,572,591	3,032,645
5	Intangible assets Intangible assets - at net book value - note 5.1	1,676,138	1,678,401
5.1	Following is the detail of intangible assets:		
	Brands Goodwill Others	1,437,679 206,374 32,085	1,437,679 206,374 34,348
		1,676,138	1,678,401
5.2	Addition to intangible assets:	1,333	4,062
6	Right-of-use assets		
	Opening net book value	234,202	318,279
	Depreciation charged during the period Closing net book value	(20,058)	(84,077) 234,202
		214,144	234,202
7	Long-term investments		
	Unquoted		
	Subsidiary - ICI Pakistan PowerGen Limited (wholly owned)		
	7,100,000 ordinary shares (June 30, 2021: 7,100,000) of PKR 100 each	710,000	710,000
	Provision of impairment loss	(209,524)	(209,524)
	- NutriCo Morinaga (Private) Limited (51% ownership)	500,476	500,476
	22,338,000 ordinary shares (June 30, 2021: 22,338,000) of PKR 100 each	2,233,800	2,233,800
	- NutriCo Pakistan (Private) Limited (51% ownership) 255,013 ordinary shares (June 30, 2021: 200,000) of PKR 1,000 each	1,730,182	-
	Associate - NutriCo Pakistan (Private) Limited (40% ownership) Ordinary shares: Nil (June 30, 2021: 200,000) of PKR 1,000 each	-	960,000
	Others		
	Equity		
	 - Arabian Sea Country Club Limited 250,000 ordinary shares (June 30, 2021: 250,000) of PKR 10 each 	2,500	2,500
		4,466,958	3,696,776

As at June 30, 2021 the Company was carrying its investment in NutriCo Pakistan as an associated company and was accounting for its interest in NutriCo Pakistan through equity accounting under IAS 28 'Investment in Associates'. On July 01, 2021 being the acquisition date, the shareholding of the Company in NutriCo Pakistan increased from 40% to 51% making it a subsidiary as at July 01, 2021.

8 Long-term loans

Considered Good

Due from executives and employees	805,592	802,301
Current portion shown under loans and advances (Current assets)	(185,716)	(190,862)
	619,876	611,439

Amounts	in	PKR	000'
Aillouillo		1 1/1/	000

Amou	INIS IN PKR 000
September 30,	June 30,
2021	2021
(Unaudited)	(Audited)

9 Stock-in-trade

It includes items carried at net realisable value of PKR 1,435.439 million (June 30, 2021: PKR 1,325.185 million) on which reversal of PKR 4.171 million (June 30, 2021: reversal of PKR 1.512 million) was recognized during the period / year.

10 Long-term loans

	Long-term loans - note 10.1	4,828,115	4,972,617
	Current portion shown under current liabilities	(1,479,452)	(1,476,690)
		3,348,663	3,495,927
10.1	Following is the movement in long-term loans during the period / year:		
	Opening balance	4,972,617	7,355,008
	Obtained during the period / year	509,271	1,552,330
	Impact of discounting	(182,116)	(242,604)
	Accretion of interest	21,371	74,210
	Repaid during the period / year	(493,028)	(3,766,327)
	Closing balance	4,828,115	4,972,617

There is no material change in the terms and conditions of the long-term loans as disclosed in the company's annual unconsolidated financial statements as at and for the year ended June 30, 2021 except mentioned below:

The company has further availed long-term financing facility of PKR 107.29 million out of an additional limit of PKR 500 million obtained from National bank of Pakistan (related party). The maturity of these loans are now 10 years with grace period of 2 years.

The company has also availed temporary economic refinance facility of PKR 349.49 million including utilization of PKR 56.9 million from National Bank of Pakistan (related party).

The Company has availed SBP financing scheme of Renewable Energy (RE) of PKR 52.49 million against the total limit of PKR 168 million. The markup on RE is as per SBP regulations. The first principal repayment falls in April 2022 and the last repayment will be on June 2031. The principal repayments will be made on a semi annual basis and mark up payment will be made on quarterly basis. The maturity of these loans is 10 years.

11 Lease liabilities

	Long-term lease liability	238,129	265,635
	Current portion shown under current liabilities	(79,963)	(94,102)
		158,166	171,533
12	Deffered income - Government grant		
	Government grant	352,164	191,980
	Current portion of government grant	(91,925)	(52,746)
		260,239	139,234
12.1	Following is the movement in government grant during the period / year:		
	Opening balance	191,980	-
	Obtained during the period / year	182,116	242,604
	Amortisation of deffered income - Government grant	(21,932)	(50,624)
	-	352,164	191,980
13	Deferred tax liability - net		
	Deductible temporary differences		
	Provisions for retirement benefits, doubtful debts and others	(274,612)	(267,330)
	Retirement funds provision	(117,269)	(118,173)
	Taxable temporary differences		
	Property, plant and equipment	1,681,041	1,748,982
		1,289,160	1,363,479
14	Short-term financing		
	Export refinance	550,000	450,000
	Short-term financing - secured	3,161,811	1,349,122
		3,711,811	1,799,122

A	mounts in PKR '000
September 30,	June 30,
2021	2021
(Unaudited)	(Audited)

There is no material change in the terms and conditions of the short-term borrowings and running finance as disclosed in the unconsolidated annual audited financial statements as at and for the year ended June 30, 2021 except that the company has obtained further ERF of PKR 100 million from Allied bank limited - Islamic banking.

15 Contingencies and commitments

15.1 Claims against the Company not acknowledged as debts are as follows:

Local bodies	78,800	76,500
Others	8,238	7,238
	87,038	83,738

15.2 There are no material changes in the status of custom duty, income tax and sales tax contingencies as reported in the annual unconsolidated audited financial statements as at and for the year ended June 30, 2021

6,889,219

1,065,385

15.3 Commitments in respect of capital expenditure (including Light Ash project of Soda Ash)

Year		
2021-22	5,808	6,43
2022-23	8,107	6,60
2023-24	8,634	7,03
2024-25	7,320	5,62
2025-26	301	
	30,170	25,70
Payable not later than one year	5,808	6,43
Payable later than one year but not later than five years	24,362	19,26
	30,170	25,70
5.5 Outstanding letter of credit (Unutilized PKR 8921.520 million, June 30, 2021: 10,564.982		
million)	8,569,872	5,624,35

16 Operating Segment results (Unaudited)

											,	Amounts in PKR '000
	Polyester	ster	Soda Ash	Ash	Pharma	rma	Animal Health	Health	Chemicals and Agri Sciences	Agri Sciences	Company	any
	For the 3 months ended September 30, 2021	For the 3 months ended September 30, 2020	For the 3 months ended September 30, 2021	For the 3 months ended September 30, 2020	For the 3 months ended September 30, 2021	For the 3 months ended September 30, 2020	For the 3 months ended September 30, 2021	For the 3 months ended September 30, 2020	For the 3 months ended September 30, 2021	For the 3 months ended September 30, 2020	For the 3 months ended September 30, 2021	For the 3 months ended September 30, 2020
Turnover - note 16.1 & 16.2	8,664,084	6,575,685	6,294,039	4,719,947	3,112,469	2,063,581	1,592,109	1,303,461	2,826,449	2,493,101	22,487,423	17,155,005
Sales tax	(1,242,320)	(937,353)	(786,669)	(645,931)	(10,982)	(9,612)	(128)	(2,559)	(283,186)	(221,359)	(2,323,285)	(1,816,814)
Commission and discounts / price adjustment	(53,280)	(154,515)	(344,795)	(228,779)	(1,007,577)	(466,553)	(363,533)	(294,096)	(208,236)	(272,037)	(1,977,421)	(1,415,980)
	(1,295,600)	(1,091,868)	(1,131,464)	(874,710)	(1,018,559)	(476,165)	(363,661)	(296,655)	(491,422)	(493,396)	(4,300,706)	(3,232,794)
Net turnover	7,368,484	5,483,817	5,162,575	3,845,237	2,093,910	1,587,416	1,228,448	1,006,806	2,335,027	1,999,705	18,186,717	13,922,211
Cost of sales - note 16.1 and 17	(6,525,110)	(4,967,493)	(3,657,706)	(2,721,242)	(1,370,251)	(1,115,580)	(874,515)	(752,230)	(1,751,611)	(1,536,547)	(14,177,466)	(11,092,322)
Gross profit	843,374	516,324	1,504,869	1,123,995	723,659	471,836	353,933	254,576	583,416	463,158	4,009,251	2,829,889
Selling and distribution expenses	(124,187)	(105,282)	(301,677)	(127,240)	(327,625)	(280,515)	(140,759)	(146,337)	(218,153)	(220,502)	(1,112,401)	(879,876)
Administration and general expenses	(40,107)	(26,185)	(220,481)	(205,773)	(63,168)	(62,502)	(10,388)	(31,429)	(82,341)	(34,907)	(416,485)	(360,796)
Operating result	679,080	384,857	982,711	790,982	332,866	128,819	202,786	76,810	282,922	207,749	2,480,365	1,589,217
	Polyester	ester	Soda Ash	Ash	Pharma	та	Animal Health	Health	Chemicals and Agri Sciences	Agri Sciences	Company	any
	As at September 30, 2021 (Unaudited)	As at June 30, 2021 (Audited)	As at September 30, 2021 (Unaudited)	As at June 30, 2021 (Audited)	As at September 30, 2021 (Unaudited)	As at June 30, 2021 (Audited)	As at September 30, 2021 (Unaudited)	As at June 30, 2021 (Audited)	As at September 30, 2021 (Unaudited)	As at June 30, 2021 (Audited)	As at September 30, 2021 (Unaudited)	As at June 30, 2021 (Audited)
Segment Assets Unallocated Assets	9,748,190	9,823,522	26,812,022	25,406,934	6,103,235	5,810,736	4,299,695	4,279,340	9,930,362	9,344,984	42,609,878 4,290,905 46,900,783	40,432,858 3,370,707 43,803,565
Segment Liabilities Unallocated Liabilities	14,301,499	14,723,344	3,590,544	3,341,690	5,443,748	5,563,382	2,021,440	2,209,108	2,608,514	2,424,499	12,393,292 10,936,855 23,330,147	12,739,161 7,185,196 19,924,357

Note: Inter unit current account balances of respective businesses have been eliminated from the total.

27

			nounts in PKR '000
		For the 3 months	For the 3 months
		ended September 30,	ended September 30,
		2021 (Unaud	2020 dited)
16.1	Turnover		
	Inter-segment sales and purchases have been eliminated from the total.	1,727	770
	2 Turnover includes export sales made to various countries amounting to:	709,141	173,586
17	Cost of sales	0.500.050	E 270 4E4
	Opening stock of raw and packing materials Purchases	6,568,053 9,387,466	5,370,154 6,112,033
	ruicilases	15,955,519	11,482,187
	Closing stock of raw and packing materials	(6,835,496)	(4,990,106
	Raw and packing materials consumption	9,120,023	6,492,081
	Manufacturing costs	4,048,498	3,201,320
	mandadamig 66565	13,168,521	9,693,401
	Opening stock of work-in-process	201,744	250,271
	Opening Stock of Work in process	13,370,265	9,943,672
	Closing stock of work-in-process	(206,783)	(152,453
	Cost of goods manufactured	13,163,482	9,791,219
	Opening stock of finished goods	4,516,576	3,707,420
	Finished goods purchased	1,156,445	968,367
	Timorica goods paronasca	18,836,503	14,467,006
	Closing stock of finished goods	(4,659,037)	(3,374,684
	Olosing Stock of Inflatica goods	14,177,466	11,092,322
		, ,	.,,,,,,,,
18	Taxation Current	693,213	487,166
	Deferred	(74,318)	(109,690
	200,000	618,895	377,476
19	Cash flows from operations		
	Profit before taxation	2,165,971	1,311,196
	Adjustments for:		
	Depreciation and amortisation	636,254	655,781
	Gain on disposal of operating fixed assets	(2,850)	(894
	Provision for non-management staff gratuity and eligible retired employeesmedical scheme	9,379	9,479
	Provision for staff retirement benefit plan	10,551	10,801
	Interest expense	127,301	203,925
	Provision for doubtful trade debts	22,915	2,517
	Provision for slow moving and obsolete stock-in-trade	1,668	8,446
	Provision for slow moving and obsolete stores, spares and consumables	-,,,,,	784
	Provision no longer required	(3,147)	-
	Deferred income- Government grant	(21,932)	_
	Interest on bank deposits	(1,465)	(9,502
	·	2,944,645	2,192,533
	Movement in:	(4.460.436)	404 E46
	Working capital - note 19.1	(1,462,436)	484,548 (24,426
	Long-term loans Long-term deposits and prepayments	(8,437) (5,105)	108
	Cash generated from operations	1,468,667	2,652,763
19.1	Movement in working capital	.,,	2,002,100
	Decrease / (Increase) in current assets		
	Stores, spares and consumables	5,981	(32,386
	L'took in trada	(416,611)	802,156
	Stock-in-trade		211,148
	Trade debts	(760,211)	
	Trade debts Loans and advances	(105,307)	(38,106
	Trade debts Loans and advances Trade deposits and short-term prepayments	(105,307) (74,887)	(38,106 (127,686
	Trade debts Loans and advances Trade deposits and short-term prepayments Other receivables	(105,307)	(38,106 (127,686 348,702 1,163,828
	Trade debts Loans and advances Trade deposits and short-term prepayments	(105,307) (74,887) 300,490	(38,106 (127,686 348,702

Amounts	:-	DIZD	1000
Amounts	ın	PKK	COOL

For the 3 months a months ended ended

September 30, September 30, 2021 2020

(Unaudited)

20 Transactions with related parties

The related parties comprise the holding company (Lucky Cement Limited) and related group companies, associated company, subsidiary companies, directors of the Company, companies where directors also hold directorship, key employees and staff retirement funds. All the transactions with related parties are entered into an agreed terms duly approved by the Board of directors of the company. Details of transactions with related parties, other than those which have been specifically disclosed elsewhere in these unconsolidated financial statements are as follows:

Relationship with the company	Nature of Transaction		
Parent Company	Dividend	1,015,960	253,990
	Sale of goods and material	-	310
	Purchase of goods, materials and services	13,710	7,665
Subsidiary Company	Purchase of electricity	547,073	299,456
	Provision of services and other receipts	495	495
	Sale of goods and material	-	42
	Investment in Subsidiary	-	255,000
	Reimbursement of expenses	1,100	1,342
Associated Companies	Royalty	141,601	105,418
	Purchase of goods, materials and services	123,707	196,112
	Sale of goods and materials	225,000	489,910
	Dividend	490,246	132,813
	Donations Paid	8,700	-
Others	Staff retirement benefits	86,971	85,612
Key management personnel	Remuneration paid	275,950	72,616
	Post employment benefits	10,480	9,932
	Director meeting fee	975	1,050
	Dividends	51,434	2,369

21 Estimates

Judgments and estimates made by the management in the preparation of the condensed interim unconsolidated financial statements were the same as those that were applied to the annual unconsolidated audited financial statements as at and for the year ended June 30, 2021.

22 Standards, amendments and interpretations adopted during the period

The accounting policies adopted in the preparation of these condensed interim unconsolidated financial statements are consistent with those of the previous financial year.

23 Financial risk management

The Company's financial risk management objective and policies are consistent with that disclosed in the annual unconsolidated audited financial statements as at and for the year ended June 30, 2021.

24 Date of authorisation

The condensed interim unconsolidated financial information was authorised for issue in the Board of Directors meeting held on 25th October, 2021.

25 General

- 25.1 Corresponding figures have also been rearranged and reclassified, wherever necessary, for better presentation. However, there has been no material reclassification to report.
- 25.2 Figures have been rounded off to the nearest thousand rupees except as stated otherwise.

Muhammad Sohail Tabba Chairman / Director

Asif Jooma Chief Executive







ICI Pakistan Limited and its Subsidiary Companies Consolidated Financial Statements

Review of the Directors

for the quarter Ended September 30, 2021

The Directors are pleased to present their review together with the unaudited Group results of ICI Pakistan Limited for the quarter ended September 30, 2021. The ICI Pakistan Group comprises ICI Pakistan Limited, and its subsidiaries: ICI Pakistan PowerGen Limited (PowerGen), NutriCo Morinaga (Private) Limited (NutriCo Morinaga) and NutriCo Pakistan (Private) Limited (NutriCo Pakistan).

The Director's report, which provides a commentary on the performance of ICI Pakistan Limited for the quarter ended September 30, 2021, has been presented separately.

Net Turnover of PowerGen for the quarter ended stood at PKR 485 million, which is 76% higher as compared to the SPLY. This was primarily driven by an increase in sales volume by 30% coupled with better selling price on account of higher HFO prices. Overall, Operating Profit rose by 38% against the SPLY.

Net Turnover of NutriCo Morinaga for the quarter ended September 30, 2021, was PKR 658 million (SPLY: PKR 543 million). The Operating Loss for the quarter ended Sep 30, 2021, was PKR 13 million (SPLY: PKR 186 million). The improved performance was predominantly driven by higher Gross Margins coupled with higher volumes.

During the quarter under review, the Company completed the acquisition of an additional 11% shareholding in NutriCo Pakistan (Private) Limited taking its total shareholding to 51% and making NutriCo Pakistan (Private) Limited a subsidiary company.

The transaction was approved by the shareholders through a special resolution at the Extraordinary General Meeting of the Company held on June 30, 2021. The consolidated financial statements include a one-off net positive impact of PKR 1,847 million, as a result of the remeasurement of previously held equity interest at the date of acquisition of controlling interest.

Net Turnover of NutriCo Pakistan for the quarter ended September 30, 2021, was PKR 2,624 million (SPLY: PKR 2,548 million). The Operating Profit for the quarter at PKR 521 million (SPLY PKR 409 million) increased by 27%, mainly on account of higher Gross Margins.

On a consolidated basis (including the results of the Company's subsidiaries: PowerGen, NutriCo Pakistan and NutriCo Morinaga), Net Turnover for the quarter in review at PKR 21,468 million, is 48% higher than the SPLY. Whereas Operating Profit at PKR 3,062 million is higher by 110% in comparison to the SPLY.

On a consolidated basis, PAT for the quarter under review at PKR 3,735 million was 322% higher than the SPLY, whereas, EPS attributable to the owners of the holding company at PKR 39.00 was 266% higher than the SPLY. The improved performance was achieved on account of enhanced efficiencies delivered by the businesses, recovering consumer demand, consolidation of results of NutriCo Pakistan (Private) Limited, and a one-off net positive impact of PKR 1,847 million resulting from the remeasurement of previously held equity interest of NutriCo Pakistan (Private) Limited.

Adjusting for the one-off gain of PKR 1,847 million due to the remeasurement of previously held equity interest, as explained above, PAT for the period under review would have been PKR 1,888 million, 113% higher versus the SPLY and EPS attributable to the owners of the holding company would have been PKR 19.00, higher by 78% as compared to the SPLY.

Muhammad Sohail Tabba Chairman / Director

Dated: October 25, 2021 Karachi.

Asif Jooma Chief Executive

Aug Jonny

ڈ اٹریکٹرز کا جائزہ برائے سے ماہی ختم شدہ 30 ستمبر 2021

ڈائر بکٹرزآئی سی آئی پاکستان کمیٹڈ کے غیر آڈٹ شدہ گروپ رزلٹس بشمول جائزہ برائے سے ماہی ختم شدہ 30ستمبر 2021 پیش کرتے ہوئے خوثی محسوس کررہے ہیں۔ آئی سی آئی پاکستان گروپ ، آئی سی آئی پاکستان کمیٹڈ پرمشتمل ہے اور اس کے ذیلی اداروں میں آئی سی آئی پاکستان پاور جن کمیٹڈ (پاور جن) ، نیوٹری کومورینا گا (پرائیویٹ) کمیٹڈ (نیوٹری کویا کستان) شامل میں۔ (نیوٹری کومورینا گا) اور نیوٹری کویا کستان (پرائیویٹ) کمیٹڈ (نیوٹری کویا کستان) شامل میں۔

30 ستمبر 2021 کونتم شدہ سے ماہی کیلئے آئی سی آئی یا کستان لمیٹڈ کی کارکردگی کی وضاحت پرشتمل ڈائر کیٹرزر پورٹ علیحدہ سے پیش کی جا چکی ہے۔

پاورجن کا مجموعی کاروبارسہ ماہی کے لئے485 ملین روپے بنتا ہے جوگزشتہ سال کی اسی مدت کے مقابلے میں 76 فیصد زائد ہے۔اضافہ بنیادی طور پر 30 فیصد زائد سیاز کے ساتھ HFO کی زائد قیمتوں کے سبب قیمت فیروخت میں اضافے کے سبب ہے۔مجموعی طور پر گزشتہ سال کی اسی مدت کے مقابلے میں کاروباری منافع 38 فیصد زائد رہا۔

30 ستمبر 2021 کوختم شدہ سے ماہی کیلئے نیوٹری کومورینا گا کا مجموعی کاروبار 658 ملین روپے تھا (گزشتہ سال کی اسی مدت میں 543 ملین روپے تھا (گزشتہ سال کی اسی مدت میں 186 ملین روپے) ۔ کارکردگی میں بہتری زیادہ منافع کے ساتھ مقدار میں اضافے کے سبب ہے۔

ز بر جائزہ سہ ماہی کے دوران ، کمپنی نے نیوٹری کو پاکستان (پرائیویٹ) کمیٹٹر کی مزید 11 فیصد شیئر ہولڈنگ کا حصول کممل کیا جس کے نتیجے میں ٹوٹل شیئر ہولڈنگ 51 فیصد ہوگئی اور نیوٹری پاکستان (پرائیویٹ) کمیٹٹر ذیلی ادارہ بن گیا۔

نہ کورہ ٹرانز یکشن 30 جون 2021 کومنعقدہ کمپنی کے غیر معمولی اجلاس عام میں خصوصی قرار داد کے ذریعے شیئر ہولڈرز سے منظور کرائی گئی۔مشتر کہ مالیاتی گوشواروں میں 1,847 ملین رویے کاون آف نیٹ مثبت رجحان شامل ہے،مفاد حاصل کرنے کی تاریخ پر ماضی میں منعقد ہونے والی ایکوئٹی انٹریٹ پرنظر ثانی کے منتیج میں ایساممکن ہوا۔

30 ستمبر 2021 کوختم ہونے والی سہ ماہی کے لیے نیوٹری کو پاکتان کا مجموعی کاروبار 2,624 ملین روپے رہا (گزشتہ سال کی اسی مدت میں 408 ملین روپے)۔سہ ماہی کے لیے کاروباری منافع زبردست گراس مار جنز کی بدولت 27 فیصدا ضافے کے ساتھ 521 ملین روپے بنتا ہے (گزشتہ سال کی اسی مدت میں 409 ملین روپے)۔

مجموع بنیادوں پر نمپنی نے (اپنے ذیلی اداروں پاورجن، نیوٹری کو پاکستان اور نیوٹری کومورینا گا کے ساتھ) زیر جائزہ سہ ماہی کے دوران 21,468 ملین روپے کا مجموعی کاروبار کیا جوکہ گزشتہ سال کے اسی عرصے کے مقابلے میں 48 فیصد زائد ہے جبکہ 3,062 ملین روپے کا کاروباری منافع گزشتہ سال کی اسی مدت کے مقابلے میں 110 فیصد زائد ہے۔

مشتر کہ بنیادوں پر، بعدازئیس منافع3,735 ملین روپے بنتا ہے جوگزشتہ سال کی اس مدت کے مقابلے میں 322 فیصد زائد ہے، جبکہ ہولڈنگ کمپنی کے مالکان کو قابل اداہرا یک شیئر پر منافع266 فیصد اضافے کے ساتھ 39.00 روپے بنتا ہے ۔ بہتر کارکردگی میں تمام بزنسز کی جانب سے اپنی صلاحیتوں کے بھرپور استعال ، صارف کی طلب میں اضافے ، نیوٹری کو پاکستان (پرائیویٹ) کمیٹڈ کے سابقہ ایکوٹی انٹریٹ پرنظر ثانی سے حاصل ہونے والے اضافے ، نیوٹری کو پاکستان (پرائیویٹ) کمیٹڈ کے سابقہ ایکوٹی انٹریٹ پرنظر ثانی سے حاصل ہونے والے 1,847 ملین روپے کے ون آف نیٹ مثبت ربحان نے اہم کردار اداکیا۔

مندرجہ بالاوضاحت کےمطابق ہوئے سابقہا کیوئٹی انٹرسٹ کی بیائش کے نتیج میں ہونے والے 1,847 ملین روپے کےون آف نیٹ گین کوایڈ جسٹ کرنے کے بعد ، بعد از قیکس منافع 1,888 ملین روپے ہوتا جو کہ گزشتہ سال کے مقابلے میں 113 فیصد زائد ہوتا اور کمپنی کے مالکان کوحاصل ہونے والا ہرا کیشیئر پرمنافع 19 روپے ہوتا جو گزشتہ سال کی اسی مدت کے مقابلے میں 78 فیصد زائد ہوتا۔

آصف جمعه دف ایگزیکشه

. 25اكۋىر2021

> کراچی کراچی

محمد ههیل شبا چیئز مین/ ڈائز یکٹر

Condensed Interim Consolidated Statement of Financial Position

As at September 30, 2021 Amounts in PKR '000 September 30, June 30, 2021 2021 (Unaudited) (Audited) Note ASSETS Non-current assets 26,101,933 Property, plant and equipment 4 24,846,104 Intangible assets 5 6,481,029 1,706,646 Right-of-use assets 6 214,144 234,202 32,797,106 26,786,952 Long-term investments 2.500 955.841 Long-term loans 8 646.621 638.764 Long-term deposits and prepayments 44,968 39.863 694,089 1,634,468 33,491,195 28,421,420 **Current assets** 1,150,902 1,157,256 Stores, spares and consumables Stock-in-trade q 13,808,075 12,527,312 Trade debts 4,207,559 2,833,963 875.528 747,801 Loans and advances Trade deposits and short-term prepayments 579.080 497.034 2,743,352 2,828,549 Other receivables Taxation - net 689,431 453,889 Cash and bank balances 240,935 274,730 24,294,862 21,320,534 Total assets 57,786,057 49,741,954 **EQUITY AND LIABILITIES** Share capital and reserves Authorised capital 1,500,000,000 (June 30, 2021: 1,500,000,000) ordinary shares of PKR 10 each 15,000,000 15,000,000 Issued, subscribed and paid-up capital 92,359,050 (June 30, 2021: 92,359,050) ordinary shares of PKR 10 each 923,591 923,591 Capital reserves 309.643 309 643 24,246,784 22,500,442 Revenue reserve - unappropriated profit Attributable to the equity holders of the holding company 25,480,018 23,733,676 2,946,478 1,665,538 Non-controlling interests **Total equity** 28,426,496 25,399,214 **LIABILITIES** Non-current liabilities 123,716 120,797 Provisions for non-management staff gratuity Long-term loans 10 5,409,527 5,621,809 158,166 Lease liabilities 171,533 11 Deffered income - Government grant 12 261,489 139,484 Deferred tax liability - net 13 896,380 961,832 6,849,278 7,015,455 **Current liabilities** 14,399,164 Trade and other payables 11,228,570 Accrued mark-up 182,672 177,821 14 5,719,109 3,737,149 Short-term financing 1,939,488 Current portion of long-term loans 1,936,611 Current portion of lease liabilities 79,963 94,102 Current portion of deffered income - Government grant 91,925 53,746

Contingencies and commitments

The annexed notes 1 to 25 form an integral part of the condensed interim consolidated financial statements.

Unclaimed dividend

Total equity and liabilities

Muhammad Sohail Tabba Chairman / Director

Asif Jooma Chief Executive Atif Aboobukar

Chief Financial Officer

97,962

22,510,283

57,786,057

99,286

17,327,285

49,741,954

Condensed Interim Consolidated Statement of Profit or Loss (Unaudited)

For the Quarter Ended September 30, 2021

	Amo	ounts in PKR '000
	For the	For the
	3 months	3 months
	ended	ended
	September	September
	30, 2021	30, 2020
Net turnover - note 16	21,468,400	14,465,480
Cost of sales - note 16 and 17	(16,658,526)	(11,654,831
Gross profit	4,809,874	2,810,649
Selling and distribution expenses	(1,277,545)	(965,975
Administration and general expenses	(470,477)	(388,355
Operating result - note 16	3,061,852	1,456,319
Finance costs	(218,070)	(284,075
Exchange loss	(128,720)	(12,208
Workers' profit participation fund	(117,624)	(71,725
Workers' welfare fund	(48,209)	(34,122
Other charges	(9,201)	(10,616
•	(521,824)	(412,746)
Other income	77,050	46,002
Gain on remeasurement of existing interest in NutriCo Pakistan	1,847,321	-
Share of profit from associate	-	103,044
Profit before taxation	4,464,399	1,192,619
Taxation - note 18	(729,105)	(306,941)
Profit after taxation	3,735,294	885,678
Attributable to:		
Owners of the Holding Company	3,601,989	984,720
Non-controlling interests	133,305	(99,042
y	3,735,294	885,678
Basic and diluted earnings per share (PKR)	39.00	10.66

The annexed notes 1 to 25 form an integral part of the condensed interim consolidated financial statements.

Muhammad Sohail Tabba

Chairman / Director

Asif Jooma

Chief Executive

Atif Aboobukar

Chief Financial Officer

Condensed Interim Consolidated Statement of Other Comprehensive Income

For the Quarter Ended September 30, 2021

	Am	ounts in PKR '000
	For the	For the
	3 months	3 months
	ended	ended
	September	September
	30, 2021	30, 2020
Profit after taxation	3,735,294	885,678
Other comprehensive loss		
Net loss on cash flow hedges	(8,466)	-
Total comprehensive income for the period	3,726,828	885,678
Attributable to:		
Owners of the Holding Company	3,593,523	984,720
Non-Controlling interests	133,305	(99,042)
<u> </u>	3,726,828	885,678

The annexed notes 1 to 25 form an integral part of the condensed interim consolidated financial statements.

Muhammad Sohail Tabba

Chairman / Director

Asif Jooma

Chief Executive

Atif Aboobukar

Chief Financial Officer

Condensed Interim Consolidated Statement of Changes in Equity

For the Quarter Ended September 30, 2021

						Amounts	in PKR '000
	Issued, subscribed and paid-up capital	Capital reserves	Surplus on revaluation of property, plant and equipment	Revenue reserve - unappropriated profit	Total reserves	Non- controlling interests	Total
As at July 1, 2020 (Audited)	923,591	309,643	-	19,243,079	19,552,722	1,516,175	21,992,488
Final dividend of PKR 5.00 per share for the year ended June 30,2020	_	-	-	(461,796)	(461,796)	-	(461,796)
Shares issued to non-controlling interests						245,000	245,000
Profit for the period	-	-	-	984,720	984,720	(99,042)	885,678
Total comprehensive income	-	-	-	984,720	984,720	(99,042)	885,678
As at September 30, 2020 (Unaudited)	923,591	309,643	-	19,766,003	20,075,646	1,662,133	22,661,370
Interim dividend of PKR 20.00 per share for the year ended June 30, 2021 Shares issued to non-controlling interests	-	-	-	(1,847,182)	(1,847,182)	- 245,000	(1,847,182) 245,000
Profit attributable to non-controlling interest for the period	_	-	-	-	-	(241,595)	(241,595)
		-	-	-	-	3,405	3,405
Profit for the period Other comprehensive loss for the period	-	-	-	4,584,688	4,584,688	-	4,584,688
- net of tax	-	-	-	(3,067)	(3,067)	-	(3,067)
Total comprehensive income			-	4,581,621	4,581,621	4 005 500	4,581,621
As at June 30, 2021	923,591	309,643	-	22,500,442	22,810,085	1,665,538	25,399,214
Final dividend of PKR 20.00 per share for the year ended June 30,2021	-	-	-	(1,847,181)	(1,847,181)	-	(1,847,181)
Non-controlling interest arising on step acquisition	1					1,147,635	1,147,635
Profit for the period Other comprehensive income for the period - net of tax	-	-	-	3,601,989 (8,466)	3,601,989	133,305	3,735,294 (8,466)
Total comprehensive income				3.593.523	3.593.523	133.305	3,726,828
As at September 30, 2021 (Unaudited)	923,591	309,643	<u> </u>	24,246,784	24,556,427	2,946,478	28,426,496

The annexed notes 1 to 25 form an integral part of the condensed interim consolidated financial statements.

Muhammad Sohail Tabba Chairman / Director Asif Jooma
Chief Executive

Condensed Interim Consolidated Statement of Cash Flows (Unaudited)

For the Quarter Ended September 30, 2021

	Am	ounts in PKR '000
	September 30, 2021	September 30, 2020
Cash flows from operating activities		
Cash generated from operations - note 19	1,404,347	2,098,437
Payments for:		
Non-management staff gratuity and eligible retired employeesmedical scheme	(4,266)	(3,972)
Staff retirement benefit plans	(10,635)	(10,447
Taxation	(963,039)	(226,925
Interest	(184,797)	(337,102
Net cash generated from operating activities	241,610	1,519,991
Cash flows from investing activities		
Capital expenditure	(1,612,177)	(351,536
Acquisition of 11% interest of NutriCo Pakistan	(770,182)	-
Transfer upon acquisition	289,159	
Proceeds from disposal of operating fixed assets	3,990	2,785
Interest received on bank deposits	2,220	12,077
Net cash used in investing activities	(2,086,990)	(336,674
Cash flows from financing activities		
Issuance of shares to non-controlling interest *	-	245,000
Long-term loans obtained *	509,271	879,579
Long-term loans repaid *	(558,266)	(185,054
Payment against finance lease liability *	(34,556)	(35,348
Dividends paid	(86,824)	(735
Net cash (used) / generated from financing activities	(170,375)	903,442
Net (decreased) / increased in cash and cash equivalents	(2,015,755)	2,086,759
Cash and cash equivalents at the start of the period	(3,462,419)	(4,349,113
Cash and cash equivalents at the end of the period (Ref. 1)	(5,478,174)	(2,262,354
Ref 1: Cash and cash equivalents at the end of period comprise of: Cash and bank balances	240,935	401,938
Short-term financing	(5,719,109)	(2,664,292
<u>-</u>	(5,478,174)	(2,262,354

^{*} No non-cash items are included in these activities

The annexed notes 1 to 25 form an integral part of the condensed interim consolidated financial statements.

Muhammad Sohail Tabba Chairman / Director Aug June

Asif Jooma Chief Executive

Notes to the Condensed Interim Consolidated Financial Statements (Unaudited)

For the Quarter Ended September 30, 2021

1 Status and nature of business

The Group consists of:

- ICI Pakistan Limited (the "Holding Company");
- ICI Pakistan PowerGen Limited ("PowerGen");
- NutriCo Morinaga (Private) Limited ("NutriCo Morinaga"); and
- NutriCo Pakistan (Private) Limited ("NutriCo Pakistan").

The Holding Company is incorporated in Pakistan and is listed on The Pakistan Stock Exchange Limited.

PowerGen is incorporated in Pakistan as an unlisted public company and is a wholly owned subsidiary company of ICI Pakistan Limited.

NutriCo Morinaga is incorporated in Pakistan as a private limited company. ICI Pakistan Limited has 51% ownership in NutriCo Morinaga.

NutriCo Pakistan is incorporated in Pakistan as a private limited company. ICI Pakistan Limited has 51% ownership in NutriCo Pakistan.

The Holding Company is engaged in the manufacture of polyester staple fibre, POY chips, soda ash, specialty chemicals, sodium bicarbonate and polyurethanes; marketing of seeds, toll manufactured and imported pharmaceuticals and animal health products; and merchanting of general chemicals and manufacturing of Masterbatches. It also acts as an indenting agent and toll manufacturer.

PowerGen is engaged in generating, selling and supplying electricity to the Company.

NutriCo Morinaga is engaged in manufacturing of infant milk powder.

NutriCo Pakistan is engaged in trading of infant milk powder.

The Holding Company's registered office is situated at 5 West Wharf, Karachi.

The condensed interim consolidated financial statements comprise the consolidated statement of financial position of ICI Pakistan Limited and its subsidiary companies, ICI Pakistan PowerGen Limited, NutriCo Morinaga (Private) Limited and NutriCo Pakistan (Private) Limited as at September 30, 2021 and the related consolidated statement of profit or loss, consolidated statement of comprehensive income, consolidated statement fo cash flows and consolidated statement of changes in equity together with the notes forming part thereof.

2 Statement of compliance

These condensed interim consolidated financial statements have been prepared in accordance with the accounting and reporting standards as applicable in Pakistan for interim financial reporting. The accounting and reporting standards as applicable in Pakistan for interim financial reporting comprise of:

- International Accounting Standard (IAS) 34, Interim Financial Reporting, issued by International Accounting Standard Board (IASB) as notified under Companies Act, 2017;
- Islamic Financial Accounting Standards (IFAS) issued by the Institute of Chartered Accountants of Pakistan as notified under Companies Act, 2017; and
- Provisions of and directives issued under the Companies Act, 2017.

Where the provisions of and directives issued under the Companies Act, 2017 differ with the requirements of IAS 34, the provisions of and directives issued under the Companies Act, 2017 have been followed.

3 Significant accounting policies

The accounting policies and methods of computation adopted for the preparation of these condensed interim consolidated financial statements are the same as those applied in the preparation of the the annual consolidated audited financial statements as at and for the year ended June 30, 2021.

Business Combination

On July 01, 2021 (the acquisition date) the Holding Company acquired 55,013 shares at PKR 14,000 each of NutriCo Pakistan. Consequently, shareholding of the Holding Company in NutriCo Pakistan increased from 40% to 51% making NutriCo Pakistan a subsidiary as at July 01, 2021. The primary reason for business combination with NutriCo Pakistan is business synergies.

IFRS 3 – 'Business Combination', requires that all identified assets (included intangible assets) and liabilities assumed in business combination should be carried at their fair values at the date of acquisition and any intangible asset acquired in a business combination should be separately recognized and carried at their values.

The Group elected to measure the non-controlling interest in the acquiree at the proportionate share of its interest in the acquiree's identifiable net assets.

The Group recognized a gain of PKR 1,847.321 million in the consolidated statement of profit or loss for the period ended September 30, 2021 as a result of measuring at fair value of its 40% equity interest in NutriCo Pakistan held before this business combination.

		30, 2021 (Unaudited)	30, 2021 (Audited)
4	Property, plant and equipment		
	Operating assets - at net book value	21,524,541	21,806,452
	Capital work-in-progress - at cost - Note 4.2		
	Civil works and buildings	506,332	225,852
	Plant and machinery	2,994,525	1,832,623
	Advances to suppliers / contractors	1,076,535	981,177
		4,577,392	3,039,652
	Total property, plant and equipment	26,101,933	24,846,104

Following is the cost of operating fixed assets that have been added / disposed off during the quarter ended September 30, 2021:

	Additions /	Transfers	Transfer upor	acquisition	Disposals at n	et book value
	September	June	September	June	September	June
	30, 2021	30, 2021	30, 2021	30, 2021	30, 2021	30, 2021
	(Unaudited)	(Audited)	(Unaudited)	(Audited)	(Unaudited)	(Audited)
Freehold land	-	641	-	-	-	-
Leasehold land		-	102,656	-	-	-
Lime beds on freehold land	-	9,854	-	-	-	-
Buildings on freehold land	3,865	3,709	-	-	-	96
Buildings on leasehold land	1,863	82,299	14,632	-	-	8,588
Plant and machinery	178,277	995,412	-	-	-	14,967
Rolling stock and vehicles	4,310	-	73,316	-	1,140	7,677
Furniture and equipment	38,445	134,213	9,323	-	-	3,387
	226,760	1,226,128	199,927	-	1,140	34,715

		September	June
		30, 2021	30, 2021
		(Unaudited)	(Audited)
.2	The following is the movement in capital work-in-progress during the period / year:		
	Opening balance	3,039,652	1,268,790
	Addition during the period / year	1,709,827	2,901,39
		4,749,479	4,170,18°
	Transferred to operating fixed assets	(172,085)	(1,130,529
	Closing balance	4,577,394	3,039,652
;	Intangible assets		
	Intangible assets - at net book value - note 5.1	6,481,029	1,706,646
.1	Following is the detail of intangible assets:		
	Brands	1,437,679	1,437,679
	Goodwill	2,582,741	206,374
	Others	2,460,609	62,593
		6,481,029	1,706,646
.2	Additions to intangible assets:		
	Additions	1,333	18,970
	Transfer upon acquisition*	2,400,813	-
	Goodwill upon acquisition - note 3	2,376,367	-
	· · ·	4,778,513	18,970

234,202

(20,058)

214,144

318,279

(84,077)

234,202

Cost

Depreciation charged during the period

Closing net book value

		Amoi	unts in PKR 1000
		September 30, 2021 (Unaudited)	June 30, 2021 (Audited)
7	Long-term investments Unquoted - at equity method Associate - NutriCo Pakistan (Private) Limited		
	Cost of investment - Equity held Nil (June 30, 2021: 200,000 shares) of PKR 1,000 each and premium		060 000
	of PKR 3,800 (June 30, 2021: 3,800) per share Post acquisition profits at the beginning		960,000 146,787
	Share of profit for the period / year	-	526,554
	Dividend received during the period / year	_	(680,000)
	Carrying value of associate	-	953,341
	Others		
	Equity		
	- Arabian Sea Country Club Limited		
	250,000 ordinary shares (June 30, 2021: 250,000) of PKR 10 each	2,500	2,500
		2,500	955,841
8	Long-term loans		
	Considered good		
	Due from executives and employees	838,108	835,255
	Current portion shown under loans and advances (Current assets)	(191,487)	(196,491)
		646,621	638,764

9 Stock-in-trade

It includes items carried at net realisable value of PKR 1,435.439 million (June 30, 2021: PKR 1,325.185 million) on which reversal of PKR 4.171 million (June 30, 2021: reversal of PKR 1.512 million) was recognized during the period / year.

10 Long-term loans

	Long-term loans - note 10.1 Current portion shown under current liabilities	7,349,015 (1,939,488)	7,558,420 (1,936,611)
		5,409,527	5,621,809
10.1	Following is the movement in Long-term loans during the period / year:		
	Opening Balance	7,558,420	10,009,420
	Obtained during the period / year	509,271	1,552,330
	Impact of discounting	(182,116)	(243,855)
	Accretion of interest	21,706	74,210
	Repaid during the period / year	(558,266)	(3,833,685)
	Closing balance	7,349,015	7,558,420

"There is no material change in the terms and conditions of the long-term loans as disclosed in the Group's annual consolidated financial statements as at and for the year ended June 30, 2021 except mentioned below:

The Group has further availed long-term financing facility of PKR 107.29 million out of an additional limit of PKR 500 million obtained from National bank of Pakistan (related party). The maturity of these loans are now 10 years with grace period of 2 years.

The Group has further availed temporary economic refinance facility of PKR 349.49 million including utilization of PKR 56.9 million from National Bank of Pakistan (related party).

The Group has availed SBP financing scheme of Renewable Energy (RE) of PKR 52.49 million against the total limit of PKR 168 million. The markup on RE is as per SBP regulations. The first principal repayment falls in April 2022 and the last repayment will be on June 2031. The principal repayments will be made on a semi annual basis and mark up payment will be made on quarterly basis. The maturity of these loans is 10 years.

11 Lease liabilities

	Long-term lease liability	238,129	265,635
	Current portion shown under current liabilities	(79,963)	(94,102)
		158,166	171,533
12	Government grant		
	Government grant	353,414	193,230
	Current portion of government grant	(91,925)	(53,746)
		261,489	139,484
12.1	Following is the movement in government grant during the period / year:		
	Opening balance	193,230	-
	Obtained during the period / year	182,116	243,854
	Amortisation of deffered income - Government grant	(21,932)	(50,624)
-	Closing balance	353,414	193 230

		Amou	unts in PKR '000
		September	June
		30, 2021	30, 2021
		(Unaudited)	(Audited)
13	Deferred tax liability - net		
	Deductible temporary differences		
	Provisions for retirement benefits, doubtful debts and others	(274,612)	(262,915)
	Retirement funds provision	(117,269)	(118,216)
	Business Loss	(878,138)	(833,551)
	Taxable temporary differences		
	Property, plant and equipment	2,166,399	2,176,514
		896,380	961,832
14	Short-term financing		
	Export refinance facility	550,000	450,000
	Short-term financing - secured	5,719,109	3,287,149
	-	5,719,109	3,737,149
15 15.1	There is no material change in the terms and conditions of the short-term borrowings and running f annual audited financial statements as at and for the year ended June 30, 2021 except that the G 100 million from Allied bank limited - Islamic banking. Contingencies and commitments Claims against the Group not acknowledged as debts are as follows:		
	Local bodies	78,800	76,500
	Other	0.000	7 000
	Others	8,238	7,238

15.2	There are no material changes in the status of custom duty, income tax and sales tax contingencies as reported in the annual consolidated
	audited financial statements as at and for the year ended, June 30, 2021

6,925,330

1,098,252

15.4	Commitments for rentals under liarah contracts in respect of vehicles are as follows:		
	·		
	Year 2021-22	E 000	6 426
		5,808	6,436
	2022-23	8,107	6,608
	2023-24	8,634	7,038
	2024-25	7,320	5,621
	2025-26	301	-
		30,170	25,703
	Payable not later than one year	5,808	6,436
	Payable later than one year but not later than five years	24,362	19,267
		30,170	25,703
15.5	Outstanding letter of credit (Unutilized PKR 11,150.650 million, June 30, 2021: 10,945.968 million)	10,238,855	5,743,335
15.6	Commitments in respect of Post dated cheques	652,653	420,760

15.3 Commitments in respect of capital expenditure including various projects :

16 Operating Segment results - Unaudited

Amounts in PKR '000

	Polyester	ster	Soda	Soda Ash	Pharma	rma	Animal	Animal Health	Chemicals and Agri Sciences	Agri Sciences	Nutri	Nutrition*	Others	9rs	Group	0
	4	Forthe	Fortho	Forthe	Fortho	Forthe	Fortho	For the	For the	For the	Fortho	For the	Fortho	For the	Eor tho	For the
	en i	5 - 6	an io	5 6	all 1	5 - 6	a :		a :	5 5	a :	5	2 .	5	an io	5
	3 months	3 months	3 months	3 months												
	ended	ended	ended	ended												
	September	September	September	September												
	30, 2021	30, 2020	30, 2021	30, 2020	30, 2021	30, 2020	30, 2021	30, 2020	30, 2021	30, 2020	30, 2021	30, 2020	30, 2021	30, 2020	30, 2021	30, 2020
Turnover - note 16.1 & 16.2	8,664,084	6,575,685	6,294,039	4,719,947	3,112,469	2,063,581	1,592,109	1,303,461	2,826,449	2,493,101	3,456,171	543,268	567,293	321,875	26,026,020	17,745,042
Sales tax	(1,242,320)	(937,353)	(786,669)	(645,931)	(10,982)	(9,612)	(128)	(2,559)	(283,186)	(221,359)			(82,427)	(46,768)	(2,405,712)	(1,863,582)
Excise duty Commission and discounts / price						1									•	
adjustment	(53,280)	(154,515)	(344,795)	(228,779)	(1,007,577)	(466,553)	(363,533)	(294,096)	(208,236)	(272,037)	(174,487)			,	(2,151,908)	(1,415,980)
	(1,295,600)	(1,091,868)	(1,131,464)	(874,710)	(1,018,559)	(476,165)	(363,661)	(296,655)	(491,422)	(493,396)	(174,487)		(82,427)	(46,768)	(4,557,620)	(3,279,562)
Net turnover	7,368,484	5,483,817	5,162,575	3,845,237	2,093,910	1,587,416	1,228,448	1,006,806	2,335,027	1,999,705	3,281,684	543,268	484,866	275,107	21,468,400	14,465,480
Cost of sales - note 16.1 and 17	(6,525,110)	(4,967,493)	(3,657,706)	(2,721,242)	(1,370,251)	(1,115,580)	(874,515)	(752,230)	(1,751,611)	(1,536,547)	(2,553,866)	(615,603)	(412,495)	(222,448)	(16,658,526)	(11,654,831)
Gross profit	843,374	516,324	1,504,869	1,123,995	723,659	471,836	353,933	254,576	583,416	463,158	727,818	(72,335)	72,371	52,659	4,809,874	2,810,649
Selling and distribution expenses	(124,187)	(105,282)	(301,677)	(127,240)	(327,625)	(280,515)	(140,759)	(146,337)	(218,153)	(220,502)	(165,144)	(86,099)	•	•	(1,277,545)	(965,975)
Administration and general expenses	(40,107)	(26,185)	(220,481)	(205,773)	(63,168)	(62,502)	(10,388)	(31,429)	(82,341)	(34,907)	(53,937)	(27,349)	(115)	(270)	(470,477)	(388,355)
Operating result	679,080	384,857	982,711	790,982	332,866	128,819	202,786	76,810	282,922	207,749	508,737	(185,783)	72,256	52,389	3,061,852	1,456,319
	Polyester	ster	Soda	Soda Ash	Pharma	rma	Animal Health	Health	Chemicals and Agri Sciences	Agri Sciences	Nutri	Nutrition	Others	ers	Group	a
	As at September 30, 2021 (Unaudited)	As at June 30, 2021 (Audited)	As at September 30, 2021 (Unaudited)	As at June 30, 2021 (Audited)	As at September 30, 2021 (Unaudited)	As at June 30, 2021 (Audited)	As at September 30, 2021 (Unaudited)	As at June 30, 2021 (Audited)	As at September 30, 2021 (Unaudited)	As at June 30, 2021 (Audited)	As at September 30, 2021 (Unaudited)	As at June 30, 2021 (Audited)	As at September 30, 2021 (Unaudited)	As at June 30, 2021 (Audited)	As at September 30, 2021 (Unaudited)	As at June 30, 2021 (Audited)
Segment Assets Unallocated Assets	9,748,190	9,823,522	26,812,022	25,406,934	6,103,235	5,810,736	4,299,695	4,279,340	9,930,362	9,344,984	12,320,142	8,137,016	926,291	898,804	53,136,803 4,649,254 57,786,057	48,332,224 1,409,730 49,741,954

Note: Inter unit current account balances of respective businesses have been eliminated from the total. * Comparatives of Nutrition business does not include NutriCo Pakistan for Sep 2020

12,576,834 11,765,906 24,342,740

13,810,542 15,549,019 29,359,561

59,426

94,288

410,257

1,954,996

2,424,499

2,608,514

2,209,108

2,021,440

5,563,382

5,443,748

3,341,690

3,590,544

14,723,344

14,301,499

Segment Liabilities Unallocated Liabilities

			ounts in PKR '000
		For the	For the
		3 months	3 months
		ended	ended
		September	September
		30, 2021	30, 2020
16.1	Turnover	(Unaud	itea)
	Inter-segment sales and purchases have been eliminated from the total	486,594	275,876
16.2	Turnover includes export sales made to various countries amounting to:	709,141	173,586
17	Cost of sales		
	Opening stock of raw and packing materials	7,196,354	5,992,417
	Purchases	9,499,278	6,521,852
		16,695,632	12,514,269
	Closing stock of raw and packing materials	(7,205,385)	(5,603,155)
	Raw and packing materials consumption	9,490,247	6,911,114
	Manufacturing costs	4,203,114	3,454,015
	Opening stack of work in process	13,693,361 201,744	10,365,129 250,271
	Opening stock of work-in-process	13,895,105	10,615,400
	Closing stock of work-in-process	(206,783)	(152,453)
	Cost of goods manufactured	13,688,322	10,462,947
	Opening stock of finished goods	5,129,214	3,982,072
	Transfer upon acquisition	1,272,874	-
	Finished goods purchased	2,964,023	968,367
		23,054,433	15,413,386
	Closing stock of finished goods	(6,395,907)	(3,758,555)
		16,658,526	11,654,831
18	Taxation		
	Current	844,489	495,860
	Deferred	(115,384)	(188,919)
		729,105	306,941
19	Cash flows from operations		
	Profit before taxation	4,464,399	1,192,619
	Adjustments for:	724 650	745 006
	Depreciation and amortisation Gain on disposal of operating fixed assets	731,650 (2,850)	745,086 (894)
	Unrealised gain on acquistion of NutriCo Pakistan shares	(1,847,321)	(094)
	Provision for non-management staff gratuity and eligible retired employees' medical scheme	9,379	9,479
	Provision for staff retirement benefit plan	10,595	10,809
	Share of profit from associate	-	(103,044)
	Interest on bank deposits	(2,221)	(12,077)
	Deferred income- Governement grant	(21,932)	-
	Interest expense	218,070	284,075
	Provision for doubtful debts	22,915	2,517
	Provision for slow moving and obsolete stock-in-trade	1,668	8,446
	Provision for slow moving stores and spares	-	784
	Provisions and accruals no longer required written back	(3,147) 3,581,205	2,137,800
	Movement in:	3,301,203	2,137,000
	Working capital - note 19.1	(2,163,896)	(11,088)
	Long-term loans	(7,857)	(28,383)
	Long-term deposits and prepayments	(5,105)	108
	Cash generated from operating activities	1,404,347	2,098,437
19.1	Movement in working capital		
	Decrease/ (Increase) in current assets		
	Stores, spares and consumables	6,354	(23,442)
	Stock-in-trade	(9,557)	710,597
	Trade debts	(919,854)	119,385
	Loans and advances	(114,201)	(237,538)
	Trade deposits and short-term prepayments Other receivables	(73,991) 280,997	(141,713)
	Outer receivables	(830,252)	315,981 743,270
	Decrease in current liabilities	(,)	-,
	Trade and other payables	(1,333,644)	(754,358)
		(2,163,896)	(11,088)

	AITIOUTIES IIT PKK 000
For the	For the
3 months	3 months
ended	ended
Septembe	r September
30, 2021	30, 2020

20 Transactions with related parties

The related parties comprise the holding company (Lucky Cement Limited), related group companies, local associated company, directors of the Company, companies where directors also hold directorship, key employees and staff retirement funds. Details of transactions with related parties, other than those which have been specifically disclosed elsewhere in these consolidated financial statements are as follows:

Relationship with the company Nature of Transaction

Parent Company	Dividend Purchase of goods, materials and services Sale of goods and materials	1,015,960 13,710 -	253,990 7,665 310
Associated Companies	Purchase of goods, materials and services Sale of goods and materials Dividend Reimbursement of expenses Royalty Donations paid	1,944,887 225,000 490,246 34,781 141,601 8,700	636,132 489,910 132,813 31,597 105,418
Others	Staff retirement benefits	87,250	85,743
Key management personnel	Remuneration paid Post employment benefits Dividend Director meeting fee	275,950 10,480 51,434 975	77,866 10,211 2,369 1,050

21 Estimates

Judgments and estimates made by the management in the preparation of the condensed interim consolidated financial statements were the same as those that were applied to the the annual consolidated audited financial statements as at and for the year ended June 30, 2021.

22 Standards, amendments and interpretations adopted during the period

The accounting policies adopted in the preparation of these condensed interim consolidated financial statements are consistent with those of the previous financial year.

23 Financial risk management

The Group's financial risk management objective and policies are consistent with that disclosed in the the annual consolidated audited financial statements as at and for the year ended June 30, 2021.

24 Date of authorisation

The condensed interim consolidated financial information was authorised for issue in the Board of Directors meeting held on 25th October, 2021.

25 General

25

Corresponding figures have also been rearranged and reclassified, wherever necessary, for better presentation. However, there has been no material reclassification to report.

25 Figures have been rounded off to the nearest thousand rupees except as stated otherwise.

Muhammad Sohail Tabba Chairman / Director Asif Jooma

Chief Executive

H

A publication of the Corporate Communications & Public Affairs Department

ICI Pakistan Limited 5 West Wharf Karachi 74000 Pakistan

T + 92 21 3231 3717-22 F + 92 21 3231 1739 E ccpa.pakistan@ici.com.pk

UAN 111 100 200 www.ici.com.pk

